

Los Angeles Unified School District

Job Aide: Naviance Scavenger Hunt Survey

Overview

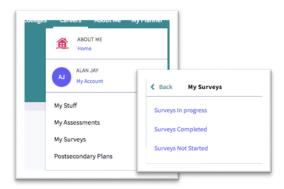
The Naviance Scavenger Hunt Survey is designed to help students:

- gain an understanding of the tools available in Naviance Student.
- learn how to interact with the tools in Naviance Student.
- gain a better understanding of what it means to be college and career ready.

Locating the Scavenger Hunt

Students can find the Naviance Scavenger Hunt by logging into Naviance Student, going to About Me, selecting My Surveys, and then Surveys Not Started.

About Me > My Surveys > Surveys Not Started



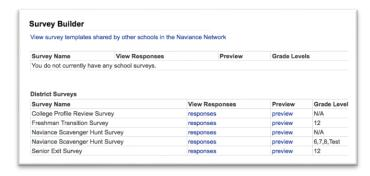
Students will be virtually hunting for the survey answers within Naviance. They can save their responses and return to the survey to update their responses.

Managing the Scavenger Hunt

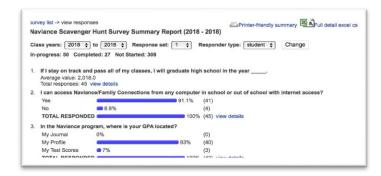
The Survey tool in Naviance Succeed allows schools and districts to get information and feedback from students who have completed the Scavenger Hunt survey.

The survey area can be found in **Connections** > **Surveys**.

Staff can preview the Naviance Scavenger Hunt survey and view the response for students at their school who have completed the survey.



To view the Naviance Scavenger Hunt Survey results, select Responses. Results will display in a bar graph and an Excel document.



Naviance Scavenger Hunt Survey results are also available in students' Naviance accounts.

Find the **Plan** tab and select the Naviance Scavenger Hunt Survey to view the student's results.

