MAJOR CHANGES

- Class sizes for schools listed in Appendix 4, Attachment A will be reduced by an additional 1 student in accordance with UTLA Agreement Article XVIII Section 2.3. The cumulative additional class-size reduction for these schools has reached 2 students in accordance with the UTLA 2022-2025 Agreement.
- Class sizes for schools listed in Appendix 4, Attachment B will be reduced by 2 students.
- Class sizes for schools not listed in Appendix 4, Attachment A and B will be reduced by 1 student.
- Counseling staffing ratios are updated based on the 2022-25 UTLA Agreement Article XVIII Section 5.0.
- Schools with 900 or more students in grades 9-12 are given an additional counseling position to provide college counseling services.
- The District will be capping the number of off-norm assistant principal positions schools may purchase based on enrollment ranges. See pages 10-11 under "Administrators" for more information.

GUIDELINES

TEACHERS

- The teacher staffing ratios for schools listed in Appendix 4, Attachment A in grades TK-3, 4-5(6), 6-8, and 9-12 will be reduced by an additional 1 student.
- The teacher staffing ratios for schools listed in Appendix 4, Attachment B in grades TK-3, 4-5(6), 6-8, and 9-12 will be reduced by 2 students.
- The teacher staffing ratios for schools <u>not</u> listed in Appendix 4 in grades TK-3, 4-5(6), 6-8, and 9-12 will be reduced by one student.
- Grade TE will now be incorporated into the norming. Please refer to the section on Universal Transitional Kindergarten and Appendix 1 for teacher calculation.
- For Local Control Funding Formula (LCFF) reporting purposes, enumerated below is the determination of the funding or program code to be used for the norm teacher resources generated by the following norm tables:

Appendix 2 – Various norm tables for all magnet schools and magnet centers.

Appendix 3 – Various norm tables for the 2017-18 Class Size for all Schools (Base)

- a) The norm teacher resources generated from the 2017-18 class size for grades 4-12 in Appendix 3 (Attachments A B) will be allocated in program code 11020 (K-12 Norm Teachers).
- b) The difference between the norm teacher resources generated using the staffing ratios reduced in Appendix 2 (Attachments A & B) and the norm teacher resources generated from the 2017-18 class size for grades 4-12 in Appendix 3 (Attachments A and B) will be allocated in program code 10989 (TSP-CSR Teacher/Librarian).
- Norm Enrollment Adjustments The following adjustments will be applied to Norm Day Enrollment for the 2024-25 school year:
 - o Age ineligible students-grade placement that does not adhere to the age eligibility rules for TE and TK. Schools should use the Chronological Age Calculator at https://agecalculator.lausd.net/ to determine the correct grade placement of age-eligible students. Please refer to the table below for the 2024-25 Minimum Age Requirement for Enrollment in TE, TK, and K:

2024-25 MINIMUM AGE REQUIREMENT FOR ENROLLMENT IN TE, TK, AND K

Grade Level	5 Years Old as of	Date of Birth
K	09/01/24	On or before 09/01/19
TK *	09/02/24 – 06/02/25	09/02/19 – 06/02/20, inclusive
TE **	06/03/25 – 09/01/25	06/03/20 – 09/01/20, inclusive

^{*}Kindergarten-aged students may be placed in TK at the request of Parent and concurrence of School Administrator. Must have the completed Kindergarten Continuance form in school file.

- o Students with more than one enrollment record (duplicate students)
- o Students enrolled in one course only

^{**}For UTK/CC classes, students who are TE-aged must be assigned to grade level TE, not PK.

The classification report provides counts of students with scheduled class(es) in their school of enrollment. For norm purposes, the classification report counts will be reduced to count only those students who are scheduled in two or more credit-bearing courses. Therefore, school should ensure that each student's complete schedule is entered into MiSiS in time for the Norm capture. Refer to Attachment D for the list of non-credit bearing/zero credit courses.

- o No Show students (students who are scheduled into classes but have not attended school, i.e., marked absent each day) who were not flagged by the schools in MiSiS as No Show by Norm Day data capture will be manually deducted from the school's enrollment count.
- o Students with 13 absence days or more, from enrollment date through Norm Day
- In addition to ensuring that students are both enrolled and scheduled in MiSiS, school must also ensure that students are enrolled in the:
 - Appropriate cost center (i.e., home school versus magnet center or dual language center).
 Students approved to be enrolled at the magnet center must be enrolled at the magnet center's cost center unless documentation exists to rescind magnet placement.
 - Correct class(es) based on the student's IEP, if applicable.
 - School staff must correct all enrollment errors, including incorrect cost center and class(es),
 before enrollment counts are captured for Norm Day, September 13, 2024.
- The SDP counts are modified when section assignments for students differed than what was called for in the Individualized Education Programs (IEPs).
- Special Day Program (SDP) students at Elementary School

Students enrolled in the class/section of a Special education teacher are categorized in the Classification Report as SDP. The total SDP counts are excluded in the calculation of general education norm teachers.

Special education teachers are assigned to elementary schools based on the number of students with special needs and their specific disabilities. Refer to Attachment C for the Special Education norm table guide. These class sizes are based on the Los Angeles Unified School District and United Teachers Los Angeles Collective Bargaining Agreement.

Secondary SDP Student Count

Secondary students with an active Individualized Education Program (IEP) where the Percent Time in Special Ed is 50% or more are counted as SDP in the Classification Report. Moreover, SDP counts are modified when section assignments for students differed than what was called for in the IEPs.

The total SDP counts are excluded in the calculation of General education norm teachers. Special education teachers are assigned to middle and senior high schools based on the number of students with special needs and their specific disabilities. Refer to Attachment E for the Special Education norm table guide. These class sizes are based on the Los Angeles Unified School District and United Teachers Los Angeles Collective Bargaining Agreement.

Pursuant to Education Code section 42238.02, as a condition of receiving a grade span adjustment
for kindergarten through grade three (K-3 GSA), a component of Local Control Funding Formula
(LCFF), school districts must make progress towards or maintain a K-3 maximum average class
size of 24 or less at each school site. If the annual independent audit of a school district shows
that a school district did not comply with these conditions, the California Department of
Education (CDE) will retroactively reduce the school district's funding.

The Education Code imposes financial penalties on school districts that exceed specified class sizes. To safeguard against financial penalties, the number of pupils assigned to individual classes may not exceed 33 in kindergarten at any time, 32 in grades 1-3 at any time, and 36 in grades 4-6.

Note: These limits also apply to "combination" classes. For purposes of the Class Size Penalties report to the California Department of Education, any class combining pupils in kindergarten or in any grade(s) 4 through 8 with one or more of Grades 1, 2, or 3 shall be considered a class of grades 1, 2, or 3. For example, if five (5) grade 3 pupils are added to a grade 4 class of 28, the class would be considered a grade 3 class of 33. In this example, a fiscal penalty would be assessed on the district because the class exceeded the class size requirement of 32 for grade 3.

• Staffing Position Simulator

"Position Simulator (Norm Allocation)" tool is available on the School Fiscal Services website (https://www.lausd.org/Page/794). The purpose of this tool is to provide schools with transparency as to how Norm Teacher counts are calculated based on their enrollment, Norm Category, and Affiliated Charter status. In addition to the Norm Teacher count, this tool will also calculate the number of Counselor, Administrator, and Clerical norm positions. Schools can also use the tool to assist with the norm calculation during the budget planning and development. The tool has been updated to help calculate your Transitional Kindergarten Teacher and Aide allocation.

After Norm Day, school resources are recalculated based on validated Norm Day enrollment, and schools may experience no change, an increase, or a decrease in resources. For teachers, new positions will be established based on enrollment growth, or existing positions will be closed based on enrollment decline.

• Norm teacher positions for grades TK-3 and/or 4-5(6) may be added at elementary schools if after Norm Day the enrollment growth in grades TK-3 and/or 4-5)6) generates the positions and is maintained on the next two consecutive school months as reported on the classification reports. After Norm Day, schools shall submit the regular classification reports with the request for growth positions to the Human Resources (HR) personnel specialist. Requests will be approved only if there is an overall staffing growth at the fund center level, and there is an available teaching station. When a school has used all its available teaching stations and is within 3% of capacity, the school principal should contact their Region Administrator of Operations and School Management Services office to discuss capping procedures.

FY 2024-25 norm tables for different norm categories reflected on Appendix 2, Attachments A and B are based on total school enrollment, excluding elementary students categorized as SDP in the Classification Report and secondary students with an active IEP where the Percent Time in Special Ed is 50% or more.

- A. Magnet Schools and Centers identified as Predominantly Hispanic, Black, Asian and Other Non-Anglo Students (PHBAO) use Appendix 2, Attachment A to determine teacher allocations.
- B. Magnet Schools and Centers identified as non-PHBAO use Appendix 2, Attachment B to determine teacher allocations.

UNIVERSAL TRANSITIONAL KINDERGARTEN

The state of California has introduced new class size maximums and adult-to-student ratios for specific Universal Transitional Kindergarten (UTK) students. These requirements go into effect in the 2023-24 school year and will expire at the end of the 2024-25 school year. This section explains the new state laws and shows how norms are calculated to help ensure that the ratios and class size requirements are met.

UTK includes students who:

- Are turning 4 between June and September 2024. Effective July 1, 2023, these students are identified by the state as "early enrollment" students.
- Already turned 4 between September 2023 and May 2024

For enrollment tracking and norming purposes, the District will identify "early enrollment" students using the "TE" indicator in MiSiS, and all other UTK students as "TK" students.

Below are the new state rules on early enrollment students for UTK.

- Any classroom that includes TE students shall maintain an adult-to-pupil ratio of at least one adult to every 10 pupils.
- Any classroom that includes TE students shall not exceed 20 pupils.
- UTK classes <u>without any TE students</u> shall maintain an adult-to-pupil ratio of one adult for every 12 students, and a class size that may not exceed 24.
- The law goes into effect in 2023-24 and expires at the end of 2024-25.
- These ratios and requirements do not apply to Special Day classes.

The below steps demonstrate how to calculate your school site's respective teacher and aide calculation with respect to TE students.

Teacher Calculation for TE students

To satisfy the state requirement and maximize the utilization of resources allocated for TE students, the District norm allocation combines TE and TK up to grade 3 students to reach the 20:1 capacity when TE enrollment is insufficient to create a class size of 20 students.

The grade group norm is determined as follows:



MAGNET SCHOOLS AND CENTERS STAFFING RATIOS FOR FY 2024-25 AUGUST 2024

- 1. Round up the TE count to the next denomination of 20. This will be the TE/TK norm group.
- 2. Add TE to Grade 3 and subtract by the count in (1). This will be the TK-3 norm group.
- 3. Once the respective norm groups are identified, use table 1TE to determine the TE teacher allocation and the respective table in Appendix 2 to determine your TK-3 teacher allocation.

The following examples illustrate how students will be grouped for norming.

SCHOOL A

Student	s by Gra		Grade G	Froup No	orm				
TE	TK	K	1	2	3	Total	TE/TK	TK-3	Total
11	20	20	17	24	16	108	20	88	108

- 1. Round up the 11 TE students to the next denomination of 20, which is 20. Use table 1TE to determine your respective teacher allocation for the TE norm group.
- 2. TE to G3 is 108. Subtract 20 from 108, which is 88. Use the appropriate table from Appendix 2 to determine your respective teacher allocation for the TK-3 norm group.

Since there are less than 20 TE students, 9 TK students are added to 11 TE students to make a class of 20. The remaining 11 TK students are included in the TK-3 norm.

SCHOOL B

Students by Grade								roup No	orm
TE	TK	K	1	2	3	Total	TE/TK	TK-3	Total
25	17	76	78	66	81	343	40	303	343

- 1. Round up the 25 TE students to the next denomination of 20, which is 40.
- 2. TE to G3 is 343. Subtract 40 from 343 which is 303.

20 TE students will form one class. 5 TE students and 15 TK students will form another class. The remaining 2 TK students are included in the TK-3 norm.

SCHOOL C

Students by Grade Group Norm									
TE	TK	K	1	2	3	Total	TE/TK	TK-3	Total
20	28	33	36	51	52	220	20	200	220

- 1. Round up the 20 TE students to the next denomination of 20, which is 20.
- 2. TE to G3 is 220. Subtract 220 from 20 which is 200.

Since there are exactly 20 TE students, no TK students are added to the class. All TK students are part of the TK-3 norm group.

<u>Aide Calculation for TK students</u>

TK Aides are calculated in a similar fashion.

SCHOOL A

Students by Grade		Aide Gro				
TE	TK	Total		TE/TK	TK Remaining	Total
11	20	31		20	11	31

In School A, there 11 TE students and 20 TK students.

- 1. Round up the 11 TE students to the next denomination of 20, which is 20. Under table 1TEA, they would receive one TK Aide for this group.
- 2. TE to TK is 31. Subtract 20 from 31, which is 11. Under table 1TKA, they would receive one TK aide for this group as well.
- 3. The school receives one TK aide for its TE/TK class, and another TK aide for the remaining 11 TK students that will be combined with K to form a class of 24:1.

SCHOOL B



MAGNET SCHOOLS AND CENTERS STAFFING RATIOS FOR FY 2024-25 AUGUST 2024

Students by Grade				
TE	TK	Total		
25	17	42		

Aide Group Norm						
TE/TK	TK Remaining	Total				
40	2	42				

In School B, there are 25 TE students and 17 TK students.

- 1. Round up the 25 TE students to the next denomination of 20, which is 40. Under table 1TEA, they would receive 2 aides for this group.
- 2. TE to TK is 42 total. Subtract 40 from 42, which is 2. Under table 1TKA, they would receive 1 aide for this group.
- 3. This school receives two TK aides for its TE classes, and another aide for its remaining 2 TK students that will be combined with K to form a class of 24:1. In total, this school receives three aides.

SCHOOL C

Students by Grade					
TE	TK	Total			
20	28	48			

Aide Group Norm					
TE/TK	TK Remaining	Total			
20	28	48			

In School C, there are 20 TE students and 28 TK students.

- 1. Since there are 20 TE students, this automatically generates one aide according to table 1TEA.
- 2. Since there 28 TK students, this generates two aides under table 1TKA.
- 3. The school receives 3 aides total.

Please use the staffing simulator on the School Fiscal Services webpage to calculate your respective school site's allocation.

ADMINISTRATORS

- State law stipulates that school districts must maintain a districtwide administrator-to-teacher ratio
 (ATR) of no more than eight administrators for every 100 teachers (8%). To comply with the state
 ATR requirements, beginning in the 2024-25 school year, the District will be capping the number of
 off-norm assistant principal positions based on enrollment ranges.
- The Norm Assistant Principal positions will be allocated in program code 10332 (TSP-Norm AP & APSCS).
- The allocation of norm administrative position(s) for Span Magnet Schools will be based on the total school-wide enrollment, including transitional kindergarten expansion, special day program classes (SDP), state preschool (SPS), pre-kindergarten special education using the Middle/Senior High School Administrative Staffing table.
- After Norm Day, school resources are recalculated based on validated Norm Day enrollment, and schools may experience no change, an increase, or a decrease in resources. For <u>norm</u> administrators, new positions will be established based on enrollment growth, or existing positions will be closed based on enrollment decline. An IOC will be forthcoming to address Norm Day settle-up for administrators.

Elementary Magnet Schools

Administrative norm and off-norm personnel for elementary magnet schools are determined using the table below and the total school-wide enrollment, including Transitional Kindergarten Expansion program, special day program classes (SDP), state preschool (SPS), pre-kindergarten special education.

Elementary Magnet School Administrative Staffing

Enrollment From	Enrollment To	Principal	Norm Assistant Principal	Off-Norm Assistant Principal
1	375	1.0	-	-
376	500	1.0	-	1.0
501	750	1.0	-	1.0
751	999	1.0	-	1.0
1,000	1,300	1.0	1.0	2.0

Secondary Magnet Schools

Administrative norm and off-norm personnel for secondary magnet schools are determined using the table below and the total school-wide enrollment, including special day program classes (SDP).

Middle and Senior High Magnet School Administrative Staffing

			Norm Asst. Prin. Sec. Counseling	Generic Norm Assistant	Off-Norm Assistant Principal School
Enrollment From	Enrollment To	Principal	Services ¹	Principal	Purchase
1	315	1.0	-	-	
316	699	1.0	-	-	1.0
700	1,354	1.0	1.0	-	1.0
1,355	1,749	1.0	1.0	1.0	1.0
1,750	2,088	1.0	1.0	2.0	1.0
2,089	4,233	1.0	1.0	3.0	1.0

¹ Secondary schools with 700 or more students must have either an Asst. Prin. – SCS or equivalent position.

COUNSELORS

- The counselor staffing is updated based on the 2022-25 UTLA Agreement Article XVIII Section 5.0.
- Starting FY 2021-22, the allocation of norm counselor positions for Span Magnet Schools is based on the Middle and Senior High Schools Staffing table displayed below using the total secondary enrollment, including enrollment in special day classes (SDP).
- The counselors at senior high schools and span schools will be allocated in program 14858 (TSP- Norm Counselors).
- After Norm Day, school resources are recalculated based on validated Norm Day enrollment, and schools may experience no change, an increase, or a decrease in resources. For counselors, new positions will be established based on enrollment growth, or existing positions will be closed based on enrollment decline.
- Effective fiscal year 2024-25, schools with an enrollment of 900 or more students in grades 9-12 will be given an additional counselor position to provide college counseling services.

Secondary Magnet Schools

Counseling positions for all middle and senior magnet high schools are allocated using the table below and the total school-wide enrollment, including special day program classes (SDP).

MIDDLE AND SENIOR HIGH SCHOOL PHBAO and Non-PHBAO COUNSELOR STAFFING

Enrollment From	Enrollment To	Number of Positions
1	350	0.5
351	700	1.0
701	1,200	2.0
1,201	1,700	3.0
1,701	2,200	4.0
2,201	2,700	5.0
2,701	3,200	6.0
3,201	3,700	7.0

CLERICAL

- o The clerical staffing will be the same as those in place for the 2023-24 school year.
- Starting FY 2021-22, the allocation of norm clerical positions for Span Magnet Schools is based on the Middle and Senior High School Staffing tables using the total school-wide enrollment, excluding enrollment in state pre-school. K-8 Span Schools will use the Middle Magnet School Clerical Staffing table. 6-12 and K-12 Span Schools will use the Senior High Magnet School Clerical Staffing table.
- Starting in 2020-21 fiscal year, the Modified Consent Decree clerical position has been changed to
 "Special Education Section Clerical Support". Sites do not have flexibility over this position.
- After Norm Day, school resources are recalculated based on validated Norm Day enrollment, and schools may experience no change, an increase, or a decrease in resources. For clerical support, growth positions are allocated but reductions are not implemented.

Elementary Magnet Schools

Each elementary school receives clerical positions using the table below and the total school-wide enrollment, excluding enrollment in state pre-school.

Elementary Magnet Schools Clerical Staffing

		School	Special Education	Additional Clerical	Total Clerical
Enrollment From	Enrollment To	Admin. Asst.	Clerical Support	Support	Staff
1	300	1.00	0.50	0.50	2.00
301	749	1.00	1.00	-	2.00
750	1,499	1.00	1.00	1.00	3.00
1,500	2,199	1.00	1.00	2.00	4.00
2,200	2,899	1.00	1.00	3.00	5.00
2,900	3,599	1.00	1.00	4.00	6.00
3,600	4,299	1.00	1.00	5.00	7.00
4,300	and above	1.00	1.00	6.00	8.00

The typical staffing pattern at elementary school is as follows:

- One (1) School Administrative Assistant (Job ID 24102500)
- All other clerical positions Office Technician(s) (Job ID 24102828)

Middle Magnet Schools

Each middle school receives clerical positions using the table below and the total school-wide enrollment, including enrollment in special day classes (SDP).

Middle Magnet Schools Clerical Staffing

		School Admin.	Special Education	Additional	Total
Enrollment From	Enrollment To	Asst.	Clerical Support	Clerical Support	Clerical Staff
1	700	1.0	0.5	0.5	2.0
701	1,200	1.0	1.0	1.0	3.0
1,201	1,650	1.0	1.0	2.0	4.0
1,651	2,100	1.0	1.0	3.0	5.0
2,101	2,550	1.0	1.0	4.0	6.0
2,551	3,000	1.0	1.0	5.0	7.0
3,001	3,450	1.0	1.0	6.0	8.0
3,451	3,900	1.0	1.0	7.0	9.0
3,901	4,350	1.0	1.0	8.0	10.0
4,351	4,800	1.0	1.0	9.0	11.0
4,801	5,250	1.0	1.0	10.0	12.0
5,251	and above	1.0	1.0	11.0	13.0

The typical staffing pattern at middle school is as follows:

- One (1) School Administrative Assistant (Job ID 24102500)
- Two (2) Senior Office Technicians (Job ID 24102838)
- All other clerical positions Office Technician(s) (Job ID 24102828)

Senior High Magnet Schools

Each senior high school receives clerical positions using the table below and the total school-wide enrollment, including enrollment in special day classes (SDP).

Senior High Magnet Schools Clerical Staffing

Enrollment From	Enrollment To	School Admin. Asst.	Special Education Clerical Support	Additional Clerical Support	Total Clerical Staff
1	700	1.0	0.5	0.5	2.0
701	1,200	1.0	1.0	1.0	3.0
1,201	1,699	1.0	1.0	2.0	4.0
1,700	2,150	1.0	1.0	3.0	5.0
2,151	2,600	1.0	1.0	4.0	6.0
2,601	3,050	1.0	1.0	5.0	7.0
3,051	3,500	1.0	1.0	6.0	8.0
3,501	3,950	1.0	1.0	7.0	9.0
3,951	4,400	1.0	1.0	8.0	10.0
4,401	4,850	1.0	1.0	9.0	11.0
4,851	5,300	1.0	1.0	10.0	12.0
5,301	and above	1.0	1.0	11.0	13.0

The typical staffing pattern at senior high school is as follows:

- One (1) School Administrative Assistant (Job ID 24102500
- Three (3) Senior Office Technicians (Job ID 24102838)
- All other clerical positions Office Technician(s) (Job ID 24102828)

TABLE 1TE: Grade TE Teachers (Early Enrollment Students in UTK)

This table determines the number of teachers for TE students. TE classrooms will be maximized to 20:1 by combining students from TK-3 as needed. Please see the section on Universal Transitional Kindergarten for the complete teacher calculation steps.

ACTIVE	ENRC	LLMENT	NUMBER OF	ACTIVE E	ENRO	LLMENT	NUMBER OF
FROM		ТО	TEACHERS	FROM		TO	TEACHERS
1	-	20	1	301	-	320	16
21	-	40	2	321	-	340	17
41	-	60	3	341	-	360	18
61	-	80	4	361	-	380	19
81	-	100	5	381	-	400	20
101	-	120	6	401	-	420	21
121	-	140	7	421	-	440	22
141	-	160	8	441	-	460	23
161	-	180	9	461	-	480	24
181	-	200	10	481	-	500	25
201	-	220	11	501	-	520	26
221	-	240	12	521	-	540	27
241	-	260	13	541	-	560	28
261	-	280	14	561	-	580	29
281	-	300	15	581	-	600	30

TABLE 1TEA: Grade TE Aides (Early Enrollment Students in UTK)

This table determines the number of aides for TE students. Please see the section on Universal Transitional Kindergarten for the complete aide calculation steps.

ACTIVE	ENRC	LLMENT	NUMBER OF	ACTIVE E	NRO	LLMENT	NUMBER OF
FROM		ТО	AIDES	FROM		TO	AIDES
1	-	20	1	301	-	320	16
21	-	40	2	321	-	340	17
41	-	60	3	341	-	360	18
61	-	80	4	361	-	380	19
81	-	100	5	381	-	400	20
101	-	120	6	401	-	420	21
121	-	140	7	421	-	440	22
141	-	160	8	441	-	460	23
161	-	180	9	461	-	480	24
181	-	200	10	481	-	500	25
201	-	220	11	501	-	520	26
221	-	240	12	521	-	540	27
241	-	260	13	541	-	560	28
261	-	280	14	561	-	580	29
281	-	300	15	581	-	600	30

TABLE 1TKA: Grade TK Aides

This table determines the number of aides for TK students. Please see the section on Universal Transitional Kindergarten for the complete aide calculation steps.

ACTIVE	ENRC	LLMENT	NUMBER OF	ACTIV	E ENR	OLLMENT	NUMBER OF
FROM		то	AIDES	FROM		то	AIDES
1	-	24	1	481	-	504	21
25	-	48	2	505	-	528	22
49	-	72	3	529	-	552	23
73	-	96	4	553	-	576	24
97	-	120	5	577	-	600	25
121	-	144	6	601	-	624	26
145	-	168	7	625	-	648	27
169	-	192	8	649	-	672	28
193	-	216	9	673	-	696	29
217	-	240	10	697	-	720	30
241	-	264	11	721	-	744	31
265	-	288	12	745	-	768	32
289	-	312	13	769	-	792	33
313	-	336	14	793	-	816	34
337	-	360	15	817	-	840	35
361	-	384	16	841	-	864	36
385	-	408	17	865	-	888	37
409	-	432	18	889	-	912	38
433	-	456	19	913	-	936	39
457	-	480	20	937	-	960	40



APPENDIX 2 – NORM TABLES FOR ALL MAGNET SCHOOLS AND CENTERS ATTACHMENT A – Teacher Norm Tables for Magnet Schools and Centers designated as PHBAO - (Magnet II)

TABLE 1P: Transitional Kindergarten, Kindergarten, plus Grades 1,2 and 3 for PHBAO Magnet Schools and Centers (Magnet II)

This table provides an overall teacher ratio of 23:1 in TK-3 classes at PHBAO Magnet Schools and Centers <u>not</u> listed on Appendix 4. For schools with TE students, allocation for TK-3 is based on the <u>net</u> of TK-3 enrollment after deducting the enrollment used for TE norm teacher calculation.

ACTIVE	ENRC	LLMENT	NUMBER OF	ACTIVE	ENRC	LLMENT	NUMBER OF
FROM		TO	TEACHERS	FROM		TO	TEACHERS
1	-	23	1	461	-	483	21
24	-	46	2	484	-	506	22
47	-	69	3	507	-	529	23
70	-	92	4	530	-	552	24
93	-	115	5	553	-	575	25
116	-	138	6	576	-	598	26
139	-	161	7	599	-	621	27
162	-	184	8	622	-	644	28
185	-	207	9	645	-	667	29
208	-	230	10	668	-	690	30
231	-	253	11	691	-	713	31
254	-	276	12	714	-	736	32
277	-	299	13	737	-	759	33
300	-	322	14	760	-	782	34
323	-	345	15	783	-	805	35
346	-	368	16	806	-	828	36
369	-	391	17	829	-	851	37
392	-	414	18	852	-	874	38
415	-	437	19	875	-	897	39
438	-	460	20	898	-	920	40



APPENDIX 2 – NORM TABLES FOR ALL MAGNET SCHOOLS AND CENTERS

 $ATTACHMENT\ A-Teacher\ Norm\ Tables\ for\ Magnet\ Schools\ and\ Centers\ designated\ as\ PHBAO-(Magnet\ II)$

TABLE 1P1: Transitional Kindergarten, Kindergarten, plus Grades 1,2 and 3 for PHBAO Magnet Schools and Centers (Magnet II)

This table provides an overall teacher ratio of 22:1 in TK-3 classes at PHBAO Magnet Schools and Centers <u>listed on Appendix 4</u>. For schools with TE students, allocation for TK-3 is based on the <u>net</u> of TK-3 enrollment after deducting the enrollment used for TE norm teacher calculation.

ACTIVE	ENRC	LLMENT	NUMBER OF	ACTIVE	ENRC	LLMENT	NUMBER OF
FROM		TO	TEACHERS	FROM		TO	TEACHERS
1	-	22	1	441	-	462	21
23	-	44	2	463	-	484	22
45	-	66	3	485	-	506	23
67	-	88	4	507	-	528	24
89	-	110	5	529	-	550	25
111	-	132	6	551	-	572	26
133	-	154	7	573	-	594	27
155	-	176	8	595	-	616	28
177	-	198	9	617	-	638	29
199	-	220	10	639	-	660	30
221	-	242	11	661	-	682	31
243	-	264	12	683	-	704	32
265	1	286	13	705	-	726	33
287	-	308	14	727	-	748	34
309	-	330	15	749	-	770	35
331	-	352	16	771	-	792	36
353	-	374	17	793	-	814	37
375	-	396	18	815	-	836	38
397	-	418	19	837	-	858	39
419	-	440	20	859	-	880	40



APPENDIX 2 – NORM TABLES FOR ALL MAGNET SCHOOLS AND CENTERS

ATTACHMENT A – Teacher Norm Tables for Magnet Schools and Centers designated as PHBAO - (Magnet II)

The 2024-25 norm tables provide one position for every 22 students in grades TK-3 classes for schools listed in Appendix 4, and one position for every 23 students for schools not listed in Appendix 4. For schools with TE students, allocation for TK-3 is based on the <u>net</u> of TK-3 enrollment after deducting the enrollment used for TE norm teacher calculation.

To prevent loss of Local Control Funding Formula TK through 3 Grade Span Adjustment funding, the school district must maintain a maximum average class size of 24 or less at each school site.

A class with 4th, 5th, or 6th grade students combined with any K-3 students is considered a K-3 class. Therefore, maximum average class size is 24. Attendance & Enrollment Section captures school month end enrollments for compliance with K-3 class size guidelines and will work with Regions in monitoring of class sizes.

The Education Code imposes financial penalties on school districts that exceed specified class sizes. To safeguard against financial penalties, the number of pupils assigned to individual classes may not exceed 33 in kindergarten and 32 in grades 1-3.

Note: These limits also apply to "combination" classes. For purposes of the Class Size Penalties report to the California Department of Education, any class combining pupils in kindergarten or in any grade(s) 4 through 8 with one or more of Grades 1, 2, or 3 shall be considered a class of grades 1, 2, or 3. For example, if five (5) grade 3 pupils are added to a grade 4 class of 28, the class would be considered a grade 3 class of 33. In this example, a fiscal penalty would be assessed on the district because the class exceeded the class size requirement of 32 for grade 3.



APPENDIX 2 – NORM TABLES FOR ALL MAGNET SCHOOLS AND CENTERS

 $ATTACHMENT\ A-Teacher\ Norm\ Tables\ for\ Magnet\ Schools\ and\ Centers\ designated\ as\ PHBAO-(Magnet\ II)$

TABLE 2P: Grades 4-5/(6) for PHBAO Magnet Schools and Centers (Magnet II)

This table provides an overall teacher ratio of 26:1 based on total enrollment in grades 4-5/(6) at PHBAO Magnet Schools and Centers not listed in Appendix 4, Attachments A & B.

ACTIVE E	NRO	LLMENT	NUMBER OF	ACTIVE E	NROLL	MENT	NUMBER OF
FROM		TO	TEACHERS	FROM		TO	TEACHERS
1	-	26	1	521	-	546	21
27	-	52	2	547	-	572	22
53	-	78	3	573	-	598	23
79	-	104	4	599	-	624	24
105	-	130	5	625	-	650	25
131	-	156	6	651	-	676	26
157	-	182	7	677	-	702	27
183	-	208	8	703	-	728	28
209	-	234	9	729	-	754	29
235	-	260	10	755	-	780	30
261	-	286	11	781	-	806	31
287	-	312	12	807	-	832	32
313	-	338	13	833	-	858	33
339	-	364	14	859	-	884	34
365	-	390	15	885	-	910	35
391	-	416	16	911	-	936	36
417	-	442	17	937	-	962	37
443	-	468	18	963	-	988	38
469	-	494	19	989	-	1,014	39
495	-	520	20	1,015	-	1,040	40



APPENDIX 2 – NORM TABLES FOR ALL MAGNET SCHOOLS AND CENTERS

 $ATTACHMENT\ A-Teacher\ Norm\ Tables\ for\ Magnet\ Schools\ and\ Centers\ designated\ as\ PHBAO-(Magnet\ II)$

TABLE 2P1: Grades 4-5/(6) for PHBAO Magnet Schools and Centers (Magnet II)

This table provides an overall teacher ratio of 25:1 based on total enrollment in grades 4-5/(6) at PHBAO Magnet Schools and Centers <u>listed in Appendix 4, Attachments A & B.</u>

ACTIVE E	ENRO	LLMENT	NUMBER OF	ACTIVE E	NROLL	MENT	NUMBER OF
FROM		TO	TEACHERS	FROM		TO	TEACHERS
1	-	25	1	501	-	525	21
26	-	50	2	526	-	550	22
51	-	75	3	551	-	575	23
76	-	100	4	576	-	600	24
101	-	125	5	601	-	625	25
126	-	150	6	626	-	650	26
151	-	175	7	651	-	675	27
176	-	200	8	676	-	700	28
201	-	225	9	701	-	725	29
226	-	250	10	726	-	750	30
251	-	275	11	751	-	775	31
276	-	300	12	776	-	800	32
301	-	325	13	801	-	825	33
326	-	350	14	826	-	850	34
351	-	375	15	851	-	875	35
376	-	400	16	876	-	900	36
401	-	425	17	901	-	925	37
426	-	450	18	926	-	950	38
451	-	475	19	951	-	975	39
476	-	500	20	976	-	1,000	40



Los Angeles Unified School District APPENDIX 2 – NORM TABLES FOR ALL MAGNET SCHOOLS AND CENTERS

ATTACHMENT A – Teacher Norm Tables for Magnet Schools and Centers designated as PHBAO - (Magnet II)

TABLE 3P: Grades 6-8 for PHBAO Magnet Schools and Centers (Magnet II)

This table provides an overall teacher ratio of 21.67:1 based on an average class size of 26:1 based on total enrollment in grades 6-8 for schools identified as PHBAO Magnet Schools and Centers <u>not</u> listed in Appendix 4, Attachments A & B. It includes provision for one daily conference period for each teacher.

ACTIVE ENROI	LLMEN	IT		ACTIVE ENROLL	MENT		
FROM		то	NUMBER OF TEACHERS	FROM		то	NUMBER OF TEACHERS
1	-	21	1	802	-	823	38
22	-	43	2	824	-	845	39
44	-	65	3	846	-	866	40
66	-	86	4	867	-	888	41
87	-	108	5	889	-	910	42
109	-	130	6	911	-	931	43
131	-	151	7	932	-	953	44
152	-	173	8	954	-	975	45
174	-	195	9	976	-	996	46
196	-	216	10	997	-	1,018	47
217	-	238	11	1,019	-	1,040	48
239	-	260	12	1,041	-	1,061	49
261	-	281	13	1,062	-	1,083	50
282	-	303	14	1,084	-	1,105	51
304	-	325	15	1,106	-	1,126	52
326	-	346	16	1,127	-	1,148	53
347	-	368	17	1,149	-	1,170	54
369	-	390	18	1,171	-	1,191	55
391	-	411	19	1,192	-	1,213	56
412	-	433	20	1,214	-	1,235	57
434	-	455	21	1,236	-	1,256	58
456	-	476	22	1,257	-	1,278	59
477	-	498	23	1,279	-	1,300	60
499	-	520	24	1,301	-	1,321	61
521	-	541	25	1,322	-	1,343	62
542	-	563	26	1,344	-	1,365	63
564	-	585	27	1,366	-	1,386	64
586	-	606	28	1,387	-	1,408	65
607	-	628	29	1,409	-	1,430	66
629	-	650	30	1,431	-	1,451	67
651	-	671	31	1,452	-	1,473	68
672	-	693	32	1,474	-	1,495	69
694	-	715	33	1,496	-	1,516	70
716	-	736	34	1,517	-	1,538	71
737	-	758	35	1,539	-	1,560	72
759	-	780	36	1,561	-	1,581	73
781	-	801	37	1,582	-	1,603	74



APPENDIX 2 – NORM TABLES FOR ALL MAGNET SCHOOLS AND CENTERS

 $ATTACHMENT\ A-Teacher\ Norm\ Tables\ for\ Magnet\ Schools\ and\ Centers\ designated\ as\ PHBAO-(Magnet\ II)$

TABLE 3P1: Grades 6-8 for PHBAO Magnet Schools and Centers (Magnet II)

This table provides an overall teacher ratio of 20.83:1 based on an average class size of 25:1 based on total enrollment in grades 6-8 for schools <u>listed in Appendix 4</u>, <u>Attachments A & B</u>. It includes provision for one daily conference period for each teacher.

ACTIVE ENROLLMENT		IT		ACTIVE ENROLLI	MENT		
50004		T O	NUMBER OF	50004		TO	NUMBER OF
FROM		TO	TEACHERS	FROM		TO	TEACHERS
1	-	20	1	771	-	791	38
21	-	41	2	792	-	812	39
42	-	62	3	813	-	833	40
63	-	83	4	834	-	854	41
84	-	104	5	855	-	875	42
105	-	125	6	876	-	895	43
126	-	145	7	896	-	916	44
146	-	166	8	917	-	937	45
167	-	187	9	938	-	958	46
188	-	208	10	959	-	979	47
209	-	229	11	980	-	1,000	48
230	-	250	12	1,001	-	1,020	49
251	1	270	13	1,021	-	1,041	50
271	1	291	14	1,042	-	1,062	51
292	-	312	15	1,063	-	1,083	52
313	-	333	16	1,084	-	1,104	53
334	-	354	17	1,105	-	1,125	54
355	-	375	18	1,126	-	1,145	55
376	-	395	19	1,146	-	1,166	56
396	1	416	20	1,167	-	1,187	57
417	-	437	21	1,188	-	1,208	58
438	1	458	22	1,209	-	1,229	59
459	-	479	23	1,230	-	1,250	60
480	-	500	24	1,251	-	1,270	61
501	-	520	25	1,271	-	1,291	62
521	-	541	26	1,292	-	1,312	63
542	-	562	27	1,313	-	1,333	64
563	-	583	28	1,334	-	1,354	65
584	-	604	29	1,355	-	1,375	66
605	-	625	30	1,376	-	1,395	67
626	-	645	31	1,396	_	1,416	68
646	-	666	32	1,417	-	1,437	69
667	-	687	33	1,438	_	1,458	70
688	-	708	34	1,459	-	1,479	71
709	-	729	35	1,480	-	1,500	72
730	-	750	36	1,501	-	1,520	73
751	-	770	37	1,521	-	1,541	74



APPENDIX 2 – NORM TABLES FOR ALL MAGNET SCHOOLS AND CENTERS

 $ATTACHMENT\ A-Teacher\ Norm\ Tables\ for\ Magnet\ Schools\ and\ Centers\ designated\ as\ PHBAO-(Magnet\ II)$

TABLE 4P: Grades 9-12 for PHBAO Magnet Schools and Centers (Magnet II)

This table provides an overall teacher ratio of 21.67:1 based on an average class size of 26:1 based on total enrollment in grades 9-12 for schools identified as PHBAO Magnet Schools and Centers <u>not</u> listed in Appendix 4, Attachments A & B. It includes provision for one daily conference period for each teacher.

		DLLMENT	NUMBER OF	ACTIVE ENROLLMENT			NUMBER OF
FROM		TO	TEACHERS	FROM		ТО	TEACHERS
1	-	21	1	846	-	866	40
22	-	43	2	867	_	888	41
44	-	65	3	889	-	910	42
66	-	86	4	911	-	931	43
87	-	108	5	932	-	953	44
109	-	130	6	954	-	975	45
131	-	151	7	976	-	996	46
152	-	173	8	997	-	1,018	47
174	-	195	9	1,019	-	1,040	48
196	-	216	10	1,041	-	1,061	49
217	-	238	11	1,062	-	1,083	50
239	-	260	12	1,084	-	1,105	51
261	-	281	13	1,106	-	1,126	52
282	-	303	14	1,127	_	1,148	53
304	-	325	15	1,149	-	1,170	54
326	-	346	16	1,171	-	1,191	55
347	-	368	17	1,192	-	1,213	56
369	-	390	18	1,214	-	1,235	57
391	-	411	19	1,236	-	1,256	58
412	-	433	20	1,257	-	1,278	59
434	-	455	21	1,279	-	1,300	60
456	-	476	22	1,301	-	1,321	61
477	-	498	23	1,322	-	1,343	62
499	-	520	24	1,344	-	1,365	63
521	-	541	25	1,366	-	1,386	64
542	-	563	26	1,387	-	1,408	65
564	-	585	27	1,409	-	1,430	66
586	-	606	28	1,431	-	1,451	67
607	-	628	29	1,452	-	1,473	68
629	-	650	30	1,474	-	1,495	69
651	-	671	31	1,496	-	1,516	70
672	-	693	32	1,517	_	1,538	71
694	-	715	33	1,539	-	1,560	72
716	-	736	34	1,561	-	1,581	73
737	-	758	35	1,582	-	1,603	74
759	-	780	36	1,604	-	1,625	75
781	-	801	37	1,626	-	1,646	76
802	-	823	38	1,647	-	1,668	77
824	-	845	39	1,669	-	1,690	78



APPENDIX 2 – NORM TABLES FOR ALL MAGNET SCHOOLS AND CENTERS

 $ATTACHMENT\ A-Teacher\ Norm\ Tables\ for\ Magnet\ Schools\ and\ Centers\ designated\ as\ PHBAO-(Magnet\ II)$

TABLE 4P1: Grades 9-12 for PHBAO Magnet Schools and Centers (Magnet II)

This table provides an overall teacher ratio of 20.83:1 based on an average class size of 25:1 based on total enrollment in grades 9-12 for schools identified as PHBAO Magnet Schools and Centers <u>listed in Appendix 4</u>, Attachments A & B. It includes provision for one daily conference period for each teacher.

ACTIVE	ENRC	DLLMENT	NUMBER OF	ACTIVE	ENRO	LMENT	NUMBER OF
FROM		TO	TEACHERS	FROM		TO	TEACHERS
1	-	20	1	813	-	833	40
21	-	41	2	834	-	854	41
42	-	62	3	855	-	875	42
63	-	83	4	876	-	895	43
84	-	104	5	896	-	916	44
105	-	125	6	917	-	937	45
126	-	145	7	938	-	958	46
146	-	166	8	959	-	979	47
167	-	187	9	980	-	1,000	48
188	-	208	10	1,001	-	1,020	49
209	-	229	11	1,021	-	1,041	50
230	-	250	12	1,042	-	1,062	51
251	-	270	13	1,063	-	1,083	52
271	-	291	14	1,084	-	1,104	53
292	-	312	15	1,105	-	1,125	54
313	-	333	16	1,126	-	1,145	55
334	-	354	17	1,146	-	1,166	56
355	-	375	18	1,167	-	1,187	57
376	-	395	19	1,188	-	1,208	58
396	-	416	20	1,209	-	1,229	59
417	-	437	21	1,230	-	1,250	60
438	-	458	22	1,251	-	1,270	61
459	-	479	23	1,271	-	1,291	62
480	-	500	24	1,292	-	1,312	63
501	-	520	25	1,313	-	1,333	64
521	-	541	26	1,334	-	1,354	65
542	-	562	27	1,355	-	1,375	66
563	-	583	28	1,376	-	1,395	67
584	-	604	29	1,396	-	1,416	68
605	-	625	30	1,417	-	1,437	69
626	-	645	31	1,438	-	1,458	70
646	-	666	32	1,459	-	1,479	71
667	-	687	33	1,480	-	1,500	72
688	-	708	34	1,501	-	1,520	73
709	-	729	35	1,521	-	1,541	74
730	-	750	36	1,542	-	1,562	75
751	-	770	37	1,563	-	1,583	76
771	-	791	38	1,584	-	1,604	77
792	-	812	39	1,605	-	1,625	78



Los Angeles Unified School District APPENDIX 2 – NORM TABLES FOR ALL MAGNET SCHOOLS AND CENTERS

 $ATTACHMENT\ B-Teacher\ Norm\ Tables\ for\ Magnet\ Schools\ and\ Centers\ designated\ as\ Non-PHBAO\ -(Magnet\ I)$

TABLE 1D: Kindergarten, plus Grades 1,2 and 3 for Non-PHBAO Magnet Schools and Centers (Magnet I)

This table provides an overall teacher ratio of 23:1 in K-3 classes at Non-PHBAO Magnet Schools and Centers. For schools with TE students, allocation for TK-3 is based on the <u>net</u> of TK-3 enrollment after deducting the enrollment used for TE norm teacher calculation.

ACTIVE E	VE ENROLLMENT			ACTIVE E	MENT		
			NUMBER OF				NUMBER OF
FROM		ТО	TEACHERS	FROM		TO	TEACHERS
1	-	23	1	461	-	483	21
24	-	46	2	484	-	506	22
47	-	69	3	507	-	529	23
70	-	92	4	530	-	552	24
93	-	115	5	553	-	575	25
116	1	138	6	576	-	598	26
139	1	161	7	599	-	621	27
162	-	184	8	622	-	644	28
185	-	207	9	645	-	667	29
208	-	230	10	668	-	690	30
231	-	253	11	691	-	713	31
254	-	276	12	714	-	736	32
277	-	299	13	737	-	759	33
300	-	322	14	760	-	782	34
323	-	345	15	783	-	805	35
346	-	368	16	806	-	828	36
369	-	391	17	829	-	851	37
392	-	414	18	852	-	874	38
415	-	437	19	875	-	897	39
438	-	460	20	898	-	920	40



Los Angeles Unified School District APPENDIX 2 – NORM TABLES FOR ALL MAGNET SCHOOLS AND CENTERS

ATTACHMENT B - Teacher Norm Tables for Magnet Schools and Centers designated as Non-PHBAO -(Magnet I)

The 2024-25 norm table provides one position for every 23 students in grades K-3 classes. For schools with TE students, allocation for TK-3 is based on the net of TK-3 enrollment after deducting the enrollment used for TE norm teacher calculation.

To prevent loss of Local Control Funding Formula K through 3 Grade Span Adjustment funding, the school district must maintain a maximum average class size of 24 or less at each school site.

A class with 4th, 5th, or 6th grade students combined with any K-3 students is considered a K-3 class. Therefore, maximum average class size is 24. Attendance & Enrollment Section captures school month end enrollments for compliance with K-3 class size guidelines and will work with Regions in monitoring of class sizes.

The Education Code imposes financial penalties on school districts that exceed specified class sizes. To safeguard against financial penalties, the number of pupils assigned to individual classes may not exceed 33 in kindergarten and 32 in grades 1-3.

Note: These limits also apply to "combination" classes. For purposes of the Class Size Penalties report to the California Department of Education, any class combining pupils in kindergarten or in any grade(s) 4 through 8 with one or more of Grades 1, 2, or 3 shall be considered a class of grades 1, 2, or 3. For example, if five (5) grade 3 pupils are added to a grade 4 class of 28, the class would be considered a grade 3 class of 33. In this example, a fiscal penalty would be assessed on the district because the class exceeded the class size requirement of 32 for grade 3.



APPENDIX 2 – NORM TABLES FOR ALL MAGNET SCHOOLS AND CENTERS

 $ATTACHMENT\ B-Teacher\ Norm\ Tables\ for\ Magnet\ Schools\ and\ Centers\ designated\ as\ Non-PHBAO\ -(Magnet\ I)$

TABLE 2D: Grades 4-5/(6) for Non-PHBAO Magnet Schools and Centers (Magnet I)

This table provides an overall teacher ratio of 28.5:1 based on total enrollment in grades 4-5/(6) at Non-PHBAO Magnet Schools and Centers.

ACTIVE E	NRO	LLMENT	NUMBER OF	ACTIVE E	NROL	LMENT	NUMBER OF
FROM		TO	TEACHERS	FROM		TO	TEACHERS
1	1	29	1	571	-	599	21
30	-	57	2	600	-	627	22
58	1	86	3	628	-	656	23
87	1	114	4	657	-	684	24
115	-	143	5	685	-	713	25
144	-	171	6	714	-	741	26
172	-	200	7	742	-	770	27
201	-	228	8	771	-	798	28
229	-	257	9	799	-	827	29
258	-	285	10	828	-	855	30
286	-	314	11	856	-	884	31
315	-	342	12	885	-	912	32
343	-	371	13	913	-	941	33
372	-	399	14	942	-	969	34
400	-	428	15	970	-	998	35
429	-	456	16	999	-	1,026	36
457	-	485	17	1,027	-	1,055	37
486	-	513	18	1,056	-	1,083	38
514	-	542	19	1,084	-	1,112	39
543	-	570	20	1,113	-	1,140	40



Los Angeles Unified School District APPENDIX 2 – NORM TABLES FOR ALL MAGNET SCHOOLS AND CENTERS

ATTACHMENT B – Teacher Norm Tables for Magnet Schools and Centers designated as Non-PHBAO - (Magnet I)

TABLE 3D: Grades 6-8 for Non-PHBAO Magnet Schools and Centers (Magnet I)

This table provides an overall teacher ratio of 23.75:1 based on an average class size of 28.5:1 based on total enrollment in grades 6-8 for schools identified as Non-PHBAO Magnet Schools and Centers <u>not</u> listed in Appendix 4, Attachments A & B. It includes provision for one daily conference period for each teacher.

ACTIVE	ENRO	LLMENT	NUMBER OF	ACTIVE E	NROLL	MENT	NUMBER OF
FROM		ТО	TEACHERS	FROM		ТО	TEACHERS
1	-	23	1	879	-	902	38
24	-	47	2	903	-	926	39
48	-	71	3	927	-	950	40
72	-	95	4	951	-	973	41
96	-	118	5	974	-	997	42
119	-	142	6	998	-	1,021	43
143	-	166	7	1,022	-	1,045	44
167	-	190	8	1,046	-	1,068	45
191	-	213	9	1,069	-	1,092	46
214	-	237	10	1,093	-	1,116	47
238	-	261	11	1,117	-	1,140	48
262	-	285	12	1,141	-	1,163	49
286	-	308	13	1,164	-	1,187	50
309	-	332	14	1,188	-	1,211	51
333	-	356	15	1,212	-	1,235	52
357	-	380	16	1,236	-	1,258	53
381	-	403	17	1,259	-	1,282	54
404	-	427	18	1,283	-	1,306	55
428	-	451	19	1,307	-	1,330	56
452	-	475	20	1,331	-	1,353	57
476	-	498	21	1,354	-	1,377	58
499	-	522	22	1,378	-	1,401	59
523	-	546	23	1,402	-	1,425	60
547	-	570	24	1,426	-	1,448	61
571	-	593	25	1,449	-	1,472	62
594	-	617	26	1,473	-	1,496	63
618	-	641	27	1,497	-	1,520	64
642	-	665	28	1,521	-	1,543	65
666	-	688	29	1,544	-	1,567	66
689	-	712	30	1,568	-	1,591	67
713	-	736	31	1,592	-	1,615	68
737	-	760	32	1,616	-	1,638	69
761	-	783	33	1,639	-	1,662	70
784	-	807	34	1,663	-	1,686	71
808	-	831	35	1,687	-	1,710	72
832	-	855	36	1,711	-	1,733	73
856	-	878	37	1,734	-	1,757	74



APPENDIX 2 – NORM TABLES FOR ALL MAGNET SCHOOLS AND CENTERS

 $ATTACHMENT\ B-Teacher\ Norm\ Tables\ for\ Magnet\ Schools\ and\ Centers\ designated\ as\ Non-PHBAO\ -(Magnet\ I)$

TABLE 3D1: Grades 6-8 for Non-PHBAO Magnet Schools and Centers (Magnet I)

This table provides an overall teacher ratio of 22.92:1 based on an average class size of 27.5:1 based on total enrollment in grades 6-8 for schools identified as Non-PHBAO Magnet Schools and Centers <u>listed in Appendix 4, Attachments A & B</u>. It includes provision for one daily conference period for each teacher.

ACTIVE	ENRO	LLMENT	NUMBER OF	ACTIVE ENROLLMENT		MENT	NUMBER OF
FROM		TO	TEACHERS	FROM		ТО	TEACHERS
1	-	22	1	848	-	870	38
23	-	45	2	871	-	893	39
46	-	68	3	894	-	916	40
69	-	91	4	917	-	939	41
92	-	114	5	940	-	962	42
115	-	137	6	963	-	985	43
138	-	160	7	986	-	1,008	44
161	-	183	8	1,009	-	1,031	45
184	-	206	9	1,032	-	1,054	46
207	-	229	10	1,055	-	1,077	47
230	-	252	11	1,078	-	1,100	48
253	-	275	12	1,101	-	1,122	49
276	-	297	13	1,123	-	1,145	50
298	-	320	14	1,146	-	1,168	51
321	-	343	15	1,169	-	1,191	52
344	-	366	16	1,192	-	1,214	53
367	-	389	17	1,215	-	1,237	54
390	-	412	18	1,238	-	1,260	55
413	-	435	19	1,261	-	1,283	56
436	-	458	20	1,284	-	1,306	57
459	-	481	21	1,307	-	1,329	58
482	-	504	22	1,330	-	1,352	59
505	-	527	23	1,353	-	1,375	60
528	-	550	24	1,376	-	1,397	61
551	-	572	25	1,398	-	1,420	62
573	-	595	26	1,421	-	1,443	63
596	-	618	27	1,444	-	1,466	64
619	-	641	28	1,467	-	1,489	65
642	-	664	29	1,490	-	1,512	66
665	-	687	30	1,513	-	1,535	67
688		710	31	1,536	_	1,558	68
711	-	733	32	1,559	-	1,581	69
734	-	756	33	1,582	-	1,604	70
757	-	779	34	1,605	-	1,627	71
780	-	802	35	1,628	-	1,650	72
803	-	825	36	1,651	-	1,672	73
826	-	847	37	1,673	-	1,695	74



APPENDIX 2 – NORM TABLES FOR ALL MAGNET SCHOOLS AND CENTERS

 $ATTACHMENT\ B-Teacher\ Norm\ Tables\ for\ Magnet\ Schools\ and\ Centers\ designated\ as\ Non-PHBAO\ -(Magnet\ I)$

TABLE 4D: Grades 9-12 for Non-PHBAO Magnet Schools and Centers (Magnet I)

This table provides an overall teacher ratio of 23.75:1 based on an average class size of 28.5:1 based on total enrollment in grades 9-12 for schools identified as Non-PHBAO Magnet Schools and Centers. It includes provision for one daily conference period for each teacher.

ACTIVE	ENRC	LLMENT	NUMBER OF	ACTIVE EN	NROLI	MENT	NUMBER OF
FROM		TO	TEACHERS	FROM		TO	TEACHERS
1	-	23	1	927	-	950	40
24	-	47	2	951	-	973	41
48	-	71	3	974	-	997	42
72	-	95	4	998	-	1,021	43
96	-	118	5	1,022	-	1,045	44
119	-	142	6	1,046	-	1,068	45
143	-	166	7	1,069	-	1,092	46
167	-	190	8	1,093	-	1,116	47
191	-	213	9	1,117	-	1,140	48
214	-	237	10	1,141	-	1,163	49
238	-	261	11	1,164	-	1,187	50
262	-	285	12	1,188	-	1,211	51
286	-	308	13	1,212	-	1,235	52
309	-	332	14	1,236	-	1,258	53
333	-	356	15	1,259	-	1,282	54
357	-	380	16	1,283	-	1,306	55
381	-	403	17	1,307	-	1,330	56
404	-	427	18	1,331	-	1,353	57
428	-	451	19	1,354	-	1,377	58
452	-	475	20	1,378	-	1,401	59
476	-	498	21	1,402	-	1,425	60
499	-	522	22	1,426	-	1,448	61
523	-	546	23	1,449	-	1,472	62
547	-	570	24	1,473	-	1,496	63
571	-	593	25	1,497	-	1,520	64
594	-	617	26	1,521	-	1,543	65
618	-	641	27	1,544	-	1,567	66
642	-	665	28	1,568	-	1,591	67
666	-	688	29	1,592	-	1,615	68
689	-	712	30	1,616	-	1,638	69
713	-	736	31	1,639	-	1,662	70
737	-	760	32	1,663	-	1,686	71
761	-	783	33	1,687	-	1,710	72
784	-	807	34	1,711	-	1,733	73
808	-	831	35	1,734	-	1,757	74
832	-	855	36	1,758	-	1,781	75
856	-	878	37	1,782	-	1,805	76
879	-	902	38	1,806	-	1,828	77
903	-	926	39	1,829	-	1,852	78



Los Angeles Unified School District APPENDIX 2 – NORM TABLES FOR ALL MAGNET SCHOOLS AND CENTERS ATTACHMENT C – Special Education Norm Table Guide

These do not include Related Services and their required teacher ratios.

Acronym	Name	Teacher Norm for Students Up to 8 Years Old	Teacher Norm for Students 9 Years Old & Above	Notes
AUT A	Autism – Alternate Curriculum	6	6	
AUT C	Autism – General Education Curriculum	9	9	
DHH	Deaf and Hard of Hearing	6	8	
ED	Emotional Disturbance	8	8	
IDM	Intellectual Disability Moderate	12	12	
IDS	Intellectual Disability Severe	10	10	
INC	Inclusion	20	20	Supports SWDs in GE classroom settings. Replaces GE Curriculum Special Day & RSP Programs at select schools.
MD	Multiple Disabilities	8	8	
PAL	Preschool for All Learners	10	-	
PAL/CC	Preschool for All Learners Collaborative Classroom	10	-	Part of instructional day is spent with 14-24 GE students and 1 GE teacher
PCC	Preschool Collaborative Classroom Early Education Centers	10	-	Also 1 GE Teacher, only at EECs.
PSC	Preschool Comprehensive Program	8	-	
RSP	Resource Specialist Program	28	28	
SLD	Specific Learning Disability	12	12	
UТК/СС	Universal Transitional Kindergarten Collaborative Classroom	8	-	Total class norms at 24 with 8 SWD and 16 GE children. Also receives 1 GE Teacher. Children born between 9/2/19 and 6/2/20 are eligible.
VI	Visually Impaired	6	8	
Special Edu Centers	ucation Centers and Career Transition	10	10	



Los Angeles Unified School District APPENDIX 2 – NORM TABLES FOR ALL MAGNET SCHOOLS AND CENTERS ATTACHMENT D – List of Non-Credit Bearing/Zero Credit Courses

COURSE	
NUMBER	COURSE NAME
102311	*G-English A
102311H	H *G-English A
102312	*G-English B
102312H	H *G-English B
102313	*G-ESL/ELD A
102313H	H *G-ESL/ELD A
102314	*G-ESL/ELD B
102314H	H *G-ESL/ELD B
102351	*B-English A
102351H	H *B-English A
102352	*B-English B
102352H	H *B-English B
102353	*B-ESL/ELD A
102353H	H *B-ESL/ELD A
102354	*B-ESL/ELD B
102354H	H *B-ESL/ELD B
102551	*E-Lote 1 A
102551H	H *E-Lote 1 A
102552	*E-Lote 1 B
102552H	H *E-Lote 1 B
102553	*E-Lote 2 A
102553H	H *E-Lote 2 A
102554	*E-Lote 2 B
102554H	H *E-Lote 2 B
102555	*E-Lote 3 A
102555H	H *E-Lote 3 A
102556	*E-Lote 3 B
102556H	H *E-Lote 3 B
102557	*E-Lote 4 A
102557H	H *E-Lote 4 A
102558	*E-Lote 4 B
102558H	H *E-Lote 4 B
102505	LOTE BILIT EXAM-OTHER
102511	LOTE BILIT EXAM-SPANISH
102512	LOTE BILIT EXAM-FRENCH

COURSE	
NUMBER	COURSE NAME
102513	LOTE BILIT EXAM-KOREAN
102514	LOTE BILIT EXAM-MANDARIN
102515	LOTE BILIT EXAM-ARMENIAN
102516	LOTE BILIT EXAM-FILIPINO
102517	LOTE BILIT EXAM-ITALIAN
102518	LOTE BILIT EXAM-ASL
102519	LOTE BILIT EXAM-RUSSIAN
102520	LOTE BILIT EXAM-ARABIC
102521	LOTE BILIT EXAM-JAPANESE
102601	*G-Other
102601H	H *G-Other
103011	*G-Interdisciplinary A
103011H	H *G-Interdisciplinary A
103012	*G-Interdisciplinary B
103012H	H *G-Interdisciplinary B
103111	*G-Mathematics A
103111H	H *G-Mathematics A
103112	*G-Mathematics B
103112H	H *G-Mathematics B
103113	*G-Math-Computer Sci
103113H	H *G-Math-Computer Sci
103114	*G-Math-Computer Sci
103114H	H *G-Math-Computer Sci
103149	ALGEBRA 2A WAIVER
103150	ALGEBRA 2B WAIVER
103151	*C-Algebra 1 A
103151H	H *C-Algebra 1 A
103152	*C-Algebra 1 B
103152H	H *C-Algebra 1 B
103153	*C-Geometry A
103153H	H *C-Geometry A
103154	*C-Geometry B
103154H	H *C-Geometry B
103155	*C-Algebra 2 A
103155H	H *C-Algebra 2 A



Los Angeles Unified School District APPENDIX 2 – NORM TABLES FOR ALL MAGNET SCHOOLS AND CENTERS ATTACHMENT D – List of Non-Credit Bearing/Zero Credit Courses

COURSE	
NUMBER	COURSE NAME
103156	*C-Algebra 2 B
103156H	H *C-Algebra 2 B
103157	*C-Statistics A
103157H	H *C-Statistics A
103158	*C-Statistics B
103158H	H *C-Statistics B
103159	*C-Alg 2/Trig A
103159H	H *C-Alg 2/Trig A
103160	*C-Alg 2/Trig B
103160H	H *C-Alg 2/Trig B
103161	*C-Adv Math A
103161H	H *C-Adv Math A
103162	*C-Adv Math B
103162H	H *C-Adv Math B
103163	*C-Integr Math I A
103163H	H *C-Integr Math I A
103164	*C-Integr Math I B
103164H	H *C-Integr Math I B
103165	*C-Integr Math II A
103165H	H *C-Integr Math II A
103166	*C-Integr Math II B
103166H	H *C-Integr Math II B
103167	*C-Integr Math III A
103167H	H *C-Integr Math III A
103168	*C-Integr Math III B
103168H	H *C-Integr Math III B
103169	*C-Computer Sci A
103169H	H *C-Computer Sci A
103170	*C-Computer Sci B
103170H	H *C-Computer Sci B
103171	*C-Pre-Calculus A
103171H	H *C-Pre-Calculus A
103172	*C-Pre-Calculus B
103172H	H *C-Pre-Calculus B
103173	*C-Calculus A
103173H	H *C-Calculus A

COURSE	
NUMBER	COURSE NAME
103174	*C-Calculus B
103174H	H *C-Calculus B
103611	*G-Biological Sci A
103611H	H *G-Biological Sci A
103612	*G-Biological Sci B
103612H	H *G-Biological Sci B
103613	*G-Physical Sci A
103613H	H *G-Physical Sci A
103614	*G-Physical Sci B
103614H	H *G-Physical Sci B
103615	*G-Integrated Sci A
103615H	H *G-Integrated Sci A
103616	*G-Integrated Sci B
103616H	H *G-Integrated Sci B
103651	*D-Biological Sci A
103651H	H *D-Biological Sci A
103652	*D-Biological Sci B
103652H	H *D-Biological Sci B
103653	*D-Chemistry A
103653H	H *D-Chemistry A
103654	*D-Chemistry B
103654H	H *D-Chemistry B
103655	*D-Physics A
103655H	H *D-Physics A
103656	*D-Physics B
103656H	H *D-Physics B
103657	*D-Integrated Sci A
103657H	H *D-Integrated Sci A
103658	*D-Integrated Sci B
103658H	H *D-Integrated Sci B
103659	*D-Computer Sci A
103659H	H *D-Computer Sci A
103660	*D-Computer Sci B
103660H	H *D-Computer Sci B
103661	*D-Bio/Earth&Sp Sci A
103661H	H *D-Bio/Earth&Sp Sci A



COURSE NUMBER COURSE NAME 103662 *D-Bio/Earth&Sp Sci B 103662H H *D-Bio/Earth&Sp Sci B 103663 *D-Chem/Earth&Sp Sci A 103663H H *D-Chem/Earth&Sp Sci B 103664 *D-Chem/Earth&Sp Sci B 103665H H *D-Chem/Earth&Sp Sci A 103665 *D-Phys/Earth&Sp Sci A 103665H H *D-Phys/Earth&Sp Sci B 103666 *D-Phys/Earth&Sp Sci B 103666H H *D-Phys/Earth&Sp Sci B 103667H H *D-Earth&Space Sci A 103668 *D-Earth&Space Sci B 103669H H *D-Earth&Space Sci B 103669H H *D-Applied Sci A 103670H H *D-Applied Sci B 103671H *D-Engineering A 103672H H *D-Engineering B 103711H *G-Hist/SocSci A 103712H *G-Hist/SocSci B 103712H *A-Am Govt&Civ A 103751H *A-Am Govt&Civ B 103752H *A-Am Govt&Civ B 103753H *A-US History A 103754H *A-US History B	ı		1
103662 *D-Bio/Earth&Sp Sci B 103663H H *D-Bio/Earth&Sp Sci A 103663H H *D-Chem/Earth&Sp Sci A 103664H H *D-Chem/Earth&Sp Sci B 103664H H *D-Chem/Earth&Sp Sci B 103664H H *D-Chem/Earth&Sp Sci B 103665H H *D-Phys/Earth&Sp Sci A 103665H H *D-Phys/Earth&Sp Sci B 103666 *D-Phys/Earth&Sp Sci B 103667H *D-Earth&Space Sci A 103667 *D-Earth&Space Sci B 103668 *D-Earth&Space Sci B 103669H *D-Applied Sci A 103669H *D-Applied Sci A 103670*/P-Applied Sci B *D-Engineering A 103671 *D-Engineering A 103672 *D-Engineering B 103671H H *D-Engineering B 103672H H *G-Hist/SocSci A 103711H *G-Hist/SocSci B 103712H H *G-Hist/SocSci B 103751H H *A-Am Govt&Civ A 103752H H *A-Am Govt&Civ B 103753H H *A-US History A 103754H H *A-US History B			COURSE MANAGE
103662H H *D-Bio/Earth&Sp Sci A 103663 *D-Chem/Earth&Sp Sci A 103663H H *D-Chem/Earth&Sp Sci B 103664H H *D-Chem/Earth&Sp Sci B 103664H H *D-Chem/Earth&Sp Sci B 103665 *D-Phys/Earth&Sp Sci A 103665H H *D-Phys/Earth&Sp Sci B 103666H H *D-Phys/Earth&Sp Sci B 103666H H *D-Phys/Earth&Sp Sci B 103667 *D-Earth&Space Sci A 103667 *D-Earth&Space Sci B 103668H H *D-Earth&Space Sci B 103669H *D-Applied Sci A 103669H H *D-Applied Sci B 103670H *D-Applied Sci B 103671 *D-Engineering A 103672 *D-Engineering B 103672H H *D-Engineering B 103711H *G-Hist/SocSci A 103712H *G-Hist/SocSci B 103712H *A-Am Govt&Civ A 103751H H *A-Am Govt&Civ A 103752H H *A-Am Govt&Civ B 103753H H *A-US History A 103754H *A-US History B			
103663 *D-Chem/Earth&Sp Sci A 103663H H*D-Chem/Earth&Sp Sci B 103664 *D-Chem/Earth&Sp Sci B 103664H H*D-Chem/Earth&Sp Sci B 103665H H*D-Chem/Earth&Sp Sci A 103665H H*D-Phys/Earth&Sp Sci A 103666 *D-Phys/Earth&Sp Sci B 103666H H*D-Phys/Earth&Sp Sci B 103667 *D-Earth&Space Sci A 103667 *D-Earth&Space Sci A 103668 *D-Earth&Space Sci A 103668 *D-Earth&Space Sci B 103669H H*D-Earth&Space Sci B 103669H H*D-Applied Sci A 103670 *D-Applied Sci B 103670H H*D-Applied Sci B 103671H H*D-Engineering A 103672 *D-Engineering B 103672H H*D-Engineering B 103711 *G-Hist/SocSci A 103712H H*G-Hist/SocSci A 103712 *G-Hist/SocSci B 103751 *A-Am Govt&Civ A 103751 H *A-Am Govt&Civ B 103752			
103663H H *D-Chem/Earth&Sp Sci A 103664 *D-Chem/Earth&Sp Sci B 103664H H *D-Chem/Earth&Sp Sci B 103665 *D-Phys/Earth&Sp Sci A 103665H H *D-Phys/Earth&Sp Sci A 103666H H *D-Phys/Earth&Sp Sci B 103666H H *D-Phys/Earth&Sp Sci B 103667H H *D-Phys/Earth&Sp Sci B 103667H H *D-Earth&Space Sci A 103668 *D-Earth&Space Sci A 103668H H *D-Earth&Space Sci B 103668H H *D-Earth&Space Sci B 103669H H *D-Applied Sci A 103670 *D-Applied Sci A 103670H H *D-Applied Sci B 103671H H *D-Engineering A 103671H H *D-Engineering A 103672 *D-Engineering B 103711H H *G-Hist/SocSci A 103711 *G-Hist/SocSci A 103712 *G-Hist/SocSci B 103712 *G-Hist/SocSci B 103712 *A-Am Govt&Civ A 103751 *A-Am Govt&Civ B 103753 *A-US History A 103754 *A-US History B 103754 *A-US History B 103755 *A-WIdHstGeo&Cul A			•
103664 *D-Chem/Earth&Sp Sci B 103664H H*D-Chem/Earth&Sp Sci B 103665 *D-Phys/Earth&Sp Sci A 103665H H*D-Phys/Earth&Sp Sci A 103666 *D-Phys/Earth&Sp Sci B 103666H H*D-Phys/Earth&Sp Sci B 103667 *D-Earth&Space Sci A 103667H H*D-Earth&Space Sci A 103668 *D-Earth&Space Sci A 103668H H*D-Earth&Space Sci B 103669H H*D-Applied Sci A 103669H H*D-Applied Sci A 103670 *D-Applied Sci B 103671H H*D-Applied Sci B 103671H H*D-Engineering A 103672 *D-Engineering B 103672H H*D-Engineering B 103711 *G-Hist/SocSci A 103712 *G-Hist/SocSci B 103712 H *G-Hist/SocSci B 103751			•
103664H H *D-Chem/Earth&Sp Sci B 103665 *D-Phys/Earth&Sp Sci A 103665H H *D-Phys/Earth&Sp Sci A 103666 *D-Phys/Earth&Sp Sci B 103666H H *D-Phys/Earth&Sp Sci B 103667 *D-Earth&Space Sci A 103667 *D-Earth&Space Sci A 103668H H *D-Earth&Space Sci A 103668 *D-Earth&Space Sci B 103669H H *D-Earth&Space Sci B 103669H H *D-Applied Sci A 103669H H *D-Applied Sci B 103670 *D-Applied Sci B 103671 *D-Engineering A 103671 *D-Engineering A 103672 *D-Engineering B 103672H H *D-Engineering B 103711 *G-Hist/SocSci A 103712 *G-Hist/SocSci A 103712 *G-Hist/SocSci B 103751 *A-Am Govt&Civ A 103751 *A-Am Govt&Civ A 103752 *A-Am Govt&Civ B 103753 *A-US History A 103754 *A-US History B 103755 *A-WIdHstGeo&Cul A			
103665 *D-Phys/Earth&Sp Sci A 103665H H *D-Phys/Earth&Sp Sci B 103666 *D-Phys/Earth&Sp Sci B 103666H H *D-Phys/Earth&Sp Sci B 103667 *D-Earth&Space Sci A 103667H H *D-Earth&Space Sci A 103668 *D-Earth&Space Sci B 103668H H *D-Earth&Space Sci B 103669H H *D-Earth&Space Sci B 103669H H *D-Applied Sci A 103670 *D-Applied Sci B 103670H H *D-Applied Sci B 103671H H *D-Engineering A 103672 *D-Engineering B 103672H H *D-Engineering B 103711 *G-Hist/SocSci A 103712 *G-Hist/SocSci A 103712 *G-Hist/SocSci B 103751 *A-Am Govt&Civ A 103751 H *A-Am Govt&Civ A 103752 *A-Am Govt&Civ B 103753 *A-US History A 103754 H *A-US History B 103755 *A-WIdHstGeo&Cul A			
103665H H *D-Phys/Earth&Sp Sci A 103666 *D-Phys/Earth&Sp Sci B 103666H H *D-Phys/Earth&Sp Sci B 103667 *D-Earth&Space Sci A 103667H H *D-Earth&Space Sci A 103668 *D-Earth&Space Sci B 103668H H *D-Earth&Space Sci B 103669H H *D-Applied Sci A 103669H H *D-Applied Sci A 103670 *D-Applied Sci B 103670H H *D-Applied Sci B 103671 *D-Engineering A 103672 *D-Engineering A 103672H H *D-Engineering B 103672H H *D-Engineering B 103711 *G-Hist/SocSci A 103711H H *G-Hist/SocSci A 103712 *G-Hist/SocSci B 103751 *A-Am Govt&Civ A 103751 H *A-Am Govt&Civ A 103752 *A-Am Govt&Civ B 103753 *A-US History A 103754 H *A-US History B 103755 *A-WIdHstGeo&Cul A			
103666 *D-Phys/Earth&Sp Sci B 103666H H *D-Phys/Earth&Sp Sci B 103667 *D-Earth&Space Sci A 103667H H *D-Earth&Space Sci A 103668 *D-Earth&Space Sci B 103668H H *D-Earth&Space Sci B 103669 *D-Applied Sci A 103669H H *D-Applied Sci A 103670 *D-Applied Sci B 103670H H *D-Applied Sci B 103671H H *D-Engineering A 103672 *D-Engineering A 103672H H *D-Engineering B 103711 *G-Hist/SocSci A 103711H H *G-Hist/SocSci A 103712H H *G-Hist/SocSci B 103712H H *G-Hist/SocSci B 103751 *A-Am Govt&Civ A 103751			
103666H H *D-Phys/Earth&Sp Sci B 103667 *D-Earth&Space Sci A 103667H H *D-Earth&Space Sci B 103668 *D-Earth&Space Sci B 103668H H *D-Earth&Space Sci B 103669H *D-Applied Sci A 103670 *D-Applied Sci B 103670H H *D-Applied Sci B 103671H *D-Engineering A 103672H H *D-Engineering B 103672H H *D-Engineering B 103711 *G-Hist/SocSci A 103712H H *G-Hist/SocSci B 103712H H *G-Hist/SocSci B 103751 *A-Am Govt&Civ A 103751H H *A-Am Govt&Civ B 103752H H *A-Am Govt&Civ B 103753H H *A-US History A 103754H H *A-US History B 103755H H *A-US History B 103754H H *A-US History B 103755H A-WIdHstGeo&Cul A			
103667 *D-Earth&Space Sci A 103667H H *D-Earth&Space Sci B 103668 *D-Earth&Space Sci B 103668H H *D-Earth&Space Sci B 103669 *D-Applied Sci A 103669H H *D-Applied Sci A 103670 *D-Applied Sci B 103670H H *D-Applied Sci B 103671H D-Engineering A 103671H H *D-Engineering B 103672H H *D-Engineering B 103711 *G-Hist/SocSci A 103711H H *G-Hist/SocSci A 103712H H *G-Hist/SocSci B 103712H H *G-Hist/SocSci B 103751H H *A-Am Govt&Civ A 103751H H *A-Am Govt&Civ A 103752H H *A-Am Govt&Civ B 103753H H *A-US History A 103754H H *A-US History B 103755H H *A-US History B 103755 *A-WIdHstGeo&Cul A		103666	
103667H H *D-Earth&Space Sci A 103668 *D-Earth&Space Sci B 103668H H *D-Earth&Space Sci B 103669 *D-Applied Sci A 103670 *D-Applied Sci B 103670H H *D-Applied Sci B 103670H H *D-Engineering A 103671H H *D-Engineering B 103672H H *D-Engineering B 103672H H *D-Engineering B 103711 *G-Hist/SocSci A 103711H H *G-Hist/SocSci B 103712H H *G-Hist/SocSci B 103712H H *G-Hist/SocSci B 103751H H *A-Am Govt&Civ A 103752 *A-Am Govt&Civ B 103753H H *A-Am Govt&Civ B 103753H H *A-US History A 103754H H *A-US History B 103755H H *A-US History B 103754F *A-US History B 103755 *A-WIdHstGeo&Cul A		103666H	H *D-Phys/Earth&Sp Sci B
103668 *D-Earth&Space Sci B 103668H H *D-Earth&Space Sci B 103669 *D-Applied Sci A 103669H H *D-Applied Sci B 103670 *D-Applied Sci B 103670H H *D-Applied Sci B 103671H D-Engineering A 103672H H *D-Engineering B 103672H H *D-Engineering B 103711 *G-Hist/SocSci A 103711H H *G-Hist/SocSci B 103712H H *G-Hist/SocSci B 103712H H *G-Hist/SocSci B 103751 *A-Am Govt&Civ A 103751H H *A-Am Govt&Civ B 103752H H *A-Am Govt&Civ B 103753H H *A-US History A 103754H H *A-US History B 103755H H *A-US History B 103754H H *A-US History B 103755 *A-WIdHstGeo&Cul A		103667	*D-Earth&Space Sci A
103668H H *D-Earth&Space Sci B 103669 *D-Applied Sci A 103669H H *D-Applied Sci A 103670 *D-Applied Sci B 103670H H *D-Applied Sci B 103671 *D-Engineering A 103671H H *D-Engineering B 103672H H *D-Engineering B 103672H H *G-Hist/SocSci A 103711 *G-Hist/SocSci A 103712H H *G-Hist/SocSci B 103712H H *G-Hist/SocSci B 103751H H *A-Am Govt&Civ A 103751H H *A-Am Govt&Civ A 103752 *A-Am Govt&Civ B 103753H H *A-Am Govt&Civ B 103753H H *A-US History A 103754 *A-US History B 103755 * A-WIdHstGeo&Cul A		103667H	H *D-Earth&Space Sci A
103669 *D-Applied Sci A 103669H H *D-Applied Sci A 103670 *D-Applied Sci B 103670H H *D-Applied Sci B 103671 *D-Engineering A 103671H H *D-Engineering A 103672 *D-Engineering B 103672H H *D-Engineering B 103711 *G-Hist/SocSci A 103711H H *G-Hist/SocSci A 103712H H*G-Hist/SocSci B 103751 *A-Am Govt&Civ A 103751H H *A-Am Govt&Civ A 103752H H *A-Am Govt&Civ B 103753 *A-US History A 103754 *A-US History B 103755 *A-WIdHstGeo&Cul A		103668	*D-Earth&Space Sci B
103669H H *D-Applied Sci B 103670 *D-Applied Sci B 103670H H *D-Applied Sci B 103671 *D-Engineering A 103671H H *D-Engineering B 103672 *D-Engineering B 103672H H *D-Engineering B 103711 *G-Hist/SocSci A 103711H H *G-Hist/SocSci B 103712 *G-Hist/SocSci B 103712H H *G-Hist/SocSci B 103751H H *A-Am Govt&Civ A 103751H H *A-Am Govt&Civ B 103752H H *A-Am Govt&Civ B 103753H H *A-Am Govt&Civ B 103753H H *A-US History A 103754H H *A-US History B 103755H H *A-US History B 103755H H *A-US History B 103755H H *A-US History B		103668H	H *D-Earth&Space Sci B
103670 *D-Applied Sci B 103670H H *D-Applied Sci B 103671 *D-Engineering A 103671H H *D-Engineering A 103672 *D-Engineering B 103672H H *D-Engineering B 103711 *G-Hist/SocSci A 103711H H *G-Hist/SocSci A 103712H H *G-Hist/SocSci B 103712H H *G-Hist/SocSci B 103751 *A-Am Govt&Civ A 103751 H *A-Am Govt&Civ A 103752 *A-Am Govt&Civ B 103753 *A-US History A 103754		103669	*D-Applied Sci A
103670H H *D-Applied Sci B 103671 *D-Engineering A 103671H H *D-Engineering A 103672 *D-Engineering B 103672H H *D-Engineering B 103711 *G-Hist/SocSci A 103711H H *G-Hist/SocSci B 103712 *G-Hist/SocSci B 103712H H *G-Hist/SocSci B 103751 *A-Am Govt&Civ A 103751H H *A-Am Govt&Civ A 103752 *A-Am Govt&Civ B 103753H H *A-Am Govt&Civ B 103753H H *A-US History A 103754 *A-US History B 103755H H *A-US History B 103754 *A-WIdHstGeo&Cul A		103669H	H *D-Applied Sci A
103671 *D-Engineering A 103671H H *D-Engineering A 103672 *D-Engineering B 103672H H *D-Engineering B 103711 *G-Hist/SocSci A 103711H H *G-Hist/SocSci A 103712 *G-Hist/SocSci B 103712H H *G-Hist/SocSci B 103751 *A-Am Govt&Civ A 103751H H *A-Am Govt&Civ A 103752 *A-Am Govt&Civ B 103752H H *A-Am Govt&Civ B 103753 *A-US History A 103754H H *A-US History B 103754H H *A-US History B 103755 *A-WIdHstGeo&Cul A		103670	*D-Applied Sci B
103671H H *D-Engineering B 103672 *D-Engineering B 103672H H *D-Engineering B 103711 *G-Hist/SocSci A 103711H H *G-Hist/SocSci B 103712 *G-Hist/SocSci B 103712H H *G-Hist/SocSci B 103751 *A-Am Govt&Civ A 103751H H *A-Am Govt&Civ A 103752 *A-Am Govt&Civ B 103753H H *A-Am Govt&Civ B 103753H H *A-US History A 103754 *A-US History B 103755H H *A-US History B 103754F H *A-US History B 103755 *A-WIdHstGeo&Cul A		103670H	H *D-Applied Sci B
103672 *D-Engineering B 103672H H *D-Engineering B 103711 *G-Hist/SocSci A 103711H H *G-Hist/SocSci A 103712 *G-Hist/SocSci B 103712H H *G-Hist/SocSci B 103751 *A-Am Govt&Civ A 103751H H *A-Am Govt&Civ A 103752 *A-Am Govt&Civ B 103752H H *A-Am Govt&Civ B 103753 *A-US History A 103754H H *A-US History B 103754H H *A-US History B 103755 *A-WIdHstGeo&Cul A		103671	*D-Engineering A
103672H H *D-Engineering B 103711 *G-Hist/SocSci A 103711H H *G-Hist/SocSci A 103712 *G-Hist/SocSci B 103712H H *G-Hist/SocSci B 103751 *A-Am Govt&Civ A 103751H H *A-Am Govt&Civ A 103752 *A-Am Govt&Civ B 103752H H *A-Am Govt&Civ B 103753 *A-US History A 103753H H *A-US History A 103754 *A-US History B 103754H H *A-US History B 103755 *A-WIdHstGeo&Cul A		103671H	H *D-Engineering A
103711 *G-Hist/SocSci A 103711H H *G-Hist/SocSci A 103712 *G-Hist/SocSci B 103712H H *G-Hist/SocSci B 103751 *A-Am Govt&Civ A 103751H H *A-Am Govt&Civ A 103752 *A-Am Govt&Civ B 103752H H *A-Am Govt&Civ B 103753 *A-US History A 103753H H *A-US History B 103754H H *A-US History B 103755 *A-WIdHstGeo&Cul A		103672	*D-Engineering B
103711H H *G-Hist/SocSci A 103712 *G-Hist/SocSci B 103712H H *G-Hist/SocSci B 103751 *A-Am Govt&Civ A 103751H H *A-Am Govt&Civ A 103752 *A-Am Govt&Civ B 103752H H *A-Am Govt&Civ B 103753 *A-US History A 103753H H *A-US History B 103754H H *A-US History B 103755 * A-WIdHstGeo&Cul A		103672H	H *D-Engineering B
103712 *G-Hist/SocSci B 103712H H *G-Hist/SocSci B 103751 *A-Am Govt&Civ A 103751H H *A-Am Govt&Civ A 103752 *A-Am Govt&Civ B 103752H H *A-Am Govt&Civ B 103753 *A-US History A 103753H H *A-US History B 103754H H *A-US History B 103755H H *A-US History B 103755H H *A-US History B		103711	*G-Hist/SocSci A
103712H H *G-Hist/SocSci B 103751 *A-Am Govt&Civ A 103751H H *A-Am Govt&Civ A 103752 *A-Am Govt&Civ B 103752H H *A-Am Govt&Civ B 103753 *A-US History A 103753H H *A-US History A 103754 *A-US History B 103754H H *A-US History B 103755 * A-WIdHstGeo&Cul A		103711H	H *G-Hist/SocSci A
103751 *A-Am Govt&Civ A 103751H H *A-Am Govt&Civ A 103752 *A-Am Govt&Civ B 103752H H *A-Am Govt&Civ B 103753 *A-US History A 103753H H *A-US History A 103754 *A-US History B 103754H H *A-US History B 103755 * A-WIdHstGeo&Cul A		103712	*G-Hist/SocSci B
103751H H *A-Am Govt&Civ A 103752 *A-Am Govt&Civ B 103752H H *A-Am Govt&Civ B 103753 *A-US History A 103753H H *A-US History A 103754 *A-US History B 103754H H *A-US History B 103755 * A-WIdHstGeo&Cul A		103712H	H *G-Hist/SocSci B
103752 *A-Am Govt&Civ B 103752H H *A-Am Govt&Civ B 103753 *A-US History A 103753H H *A-US History A 103754 *A-US History B 103754H H *A-US History B 103755 * A-WldHstGeo&Cul A		103751	*A-Am Govt&Civ A
103752H H *A-Am Govt&Civ B 103753 *A-US History A 103753H H *A-US History A 103754 *A-US History B 103754H H *A-US History B 103755 * A-WIdHstGeo&Cul A		103751H	H *A-Am Govt&Civ A
103753 *A-US History A 103753H H *A-US History A 103754 *A-US History B 103754H H *A-US History B 103755 * A-WldHstGeo&Cul A		103752	*A-Am Govt&Civ B
103753H H *A-US History A 103754 *A-US History B 103754H H *A-US History B 103755 * A-WIdHstGeo&Cul A		103752H	H *A-Am Govt&Civ B
103754 *A-US History B 103754H H *A-US History B 103755 * A-WldHstGeo&Cul A		103753	*A-US History A
103754 *A-US History B 103754H H *A-US History B 103755 * A-WldHstGeo&Cul A		103753H	H *A-US History A
103754H H *A-US History B 103755 * A-WldHstGeo&Cul A			,
103755 * A-WldHstGeo&Cul A			,
			-

COURSE	
NUMBER	COURSE NAME
103756	* A-WldHstGeo&Cul B
103756H	H * A-WldHstGeo&Cul B
103811	*G-Vis&Perf Arts A
103811H	H *G-Vis&Perf Arts A
103812	*G-Vis&Perf Arts B
103812H	H *G-Vis&Perf Arts B
103851	*F-Theater A
103851H	H *F-Theater A
103852	*F-Theater B
103852H	H *F-Theater B
103853	*F-Music A
103853H	H *F-Music A
103854	*F-Music B
103854H	H *F-Music B
103855	*F-Interdisc Arts A
103855H	H *F-Interdisc Arts A
103856	*F-Interdisc Arts B
103856H	H *F-Interdisc Arts B
103857	*F-Visual Arts A
103857H	H *F-Visual Arts A
103858	*F-Visual Arts B
103858H	H *F-Visual Arts B
103859	*F-Dance A
103859H	H *F-Dance A
103860	*F-Dance B
103860H	H *F-Dance B
105010	*Adult Class
107018	*Col Comp Sci
107020	*Col Art
107021	*Col Business
107023	*Col English
107025	*Col For Lang
107031	*Col Math
107032	*Col Music Th
107033	*Col PE
107036	*Col Bio Scien



COURSE	
NUMBER	COURSE NAME
107037	*Col Soc Scien
107038	*Col Vis/Perf
107336	*Col Phys Sci
109901	GENERIC
109903	STAR ASSESSMENT
110166	GRADE 6
122317	MS ELD ST
180100	COMPUTER SCI
200100	ART
210100	BUSINESS
230100	ENGLISH
250100	FOREIGN LANG
250201	LOTE 1 TEST
250202	LOTE 2 TEST
250203	LOTE 3 TEST
250204	LOTE 4 TEST
251140	BILT AWRD ARAB
251197	LOTE 2 ARABIC WAIVER A
251198	LOTE 2 ARABIC WAIVER B
252040	BILT AWARD ASL
252097	LOTE 2 AM SIGN LNG WAIVER A
252098	LOTE 2 AM SIGN LNG WAIVER B
252540	BILT AWRD MAN
252597	LOTE 2 MAND WAIVER A
252598	LOTE 2 MAND WAIVER B
253540	BILT AWRD FRE
253597	LOTE 2 FRENCH WAIVER A
253598	LOTE 2 FRENCH WAIVER B
253740	BILT AWRD GER
254197	LOTE 2 HEBREW WAIVER A
254198	LOTE 2 HEBREW WAIVER B
254340	BILT AWRD ITAL
254397	LOTE 2 ITALIAN WAIVER A
254398	LOTE 2 ITALIAN WAIVER B
254540	BILT AWRD JAPANESE
254597	LOTE 2 JAPAN WAIVER A

	
COURSE	COURCE MANAE
NUMBER	COURSE NAME
254598	LOTE 2 JAPAN WAIVER B
254840	BILT AWRD LAT
254940	BILT AWRD KOR
254997	LOTE 2 KOREAN WAIVER A
254998	LOTE 2 KOREAN WAIVER B
255540	BILT AWRD RUS
255597	LOTE 2 RUSSIAN WAIVER A
255598	LOTE 2 RUSSIAN WAIVER B
256040	BILT AWRD SPAN
256097	LOTE 2 SPANISH WAIVER A
256098	LOTE 2 SPANISH WAIVER B
259040	BILT ARWD OTHR
269948	HEALTH ALT
305074	ED/CAREER PLAN
305075	HS EQUIV TEST STRATEG
305077	HS EQUIV TEST PREP
305080	STEP OUT
305094	HS EQUIV TEST PREP DNL
310100	MATHEMATICS
310339H	H ACC CC ALG 1A
310341	CC ALGEBRA 1
310341C	CC ALGEBRA 1
310341H	H CC ALGEBRA 1
319407	CC ALG 1 EDG
320100	MUSIC
330009	PE ELEM 6 ITINERANT
330100	PHYSICAL ED
331101	PHYS ACT LOG 4X4
339901	PE WAIVER DR
339949	PE REQUIRE MET
360700	BIO SCIENCE
361300	PHYS SCIENCE
370100	SOCIAL SCIENCE
380100	VIS/PERF ARTS
420103	HOMEROOM

MS SUM ENRICH GR 6 VRTL

421106



COURSE	
NUMBER	COURSE NAME
421107	MS SUM ENRICH GR 7 VRTL
421108	MS SUM ENRICH GR 8 VRTL
421109	MS SUM ENRICH GR 6-8 VRTL
421111	DIG TOOLS FOR LRNG GR 6-8
421122	MIGRANT ED MS PH
421123	MIGRANT ED HS PH
421814	GR 6-8 MATH GAMES ENR ST
421815	GR 6-8 CODE STORY SCI ENR ST
421824	GR 6-8 CODE WITH ME ST
421827	GR 6-8 GAME BSD LRNG ST
421828	GR 9-12 GAME BSD LRNG ST
421837	GR 6-8 COMP SCI PROG ENR
421840	INTRO TO AI ENR
421841	AI IS GOOD
421916	CBZ REBOOT DANCE ENR
422008	MS ANIMATION ENRICH
422011	MS DIG ART SUST FUT ENR
422014	MS WARNER STORY LAB
422016	MS ALL YOU CAN ART
422316	MS GR 6 ELA PREP ST BLND
422317	MS GR 7 ELA PREP ST BLND
422318	MS GR 8 ELA PREP ST BLND
422326	MS GR 6 ELA PREP ST VRTL
422327	MS GR 7 ELA PREP ST VRTL
422328	MS GR 8 ELA PREP ST VRTL
422332	MS MY VOICE MY FUTURE ST
422333	MS PEER DEBATES
422335	HS PEER DEBATES
422356	MS LITERACY INTERVEN
422357	MS NUMERACY INTERVEN
422358	HS LITERACY INTERVEN
422359	HS NUMERACY INTERVEN
422408	MS ENV SCI ENRICH ST
422608	MS SCI OF FOOD ENRICH ST
422610	HS SCI OF FOOD ENRICH ST
422708	MS SPORTS MED ENRICH ST

	T
COURSE	COURCE MANAE
NUMBER	COURSE NAME
422710	HS SPORTS MED ENRICH ST
423116	MS GR 6 MATH PREP ST BLND
423117	MS GR 7 MATH PREP ST BLND
423118	MS GR 8 MATH PREP ST BLND
423121	MS JO BOALER MATH CAMP
423126	MS GR 6 MATH PREP ST VRTL
423127	MS GR 7 MATH PREP ST VRTL
423128	MS GR 8 MATH PREP ST VRTL
423129	MS MATH SKILLS
423132	GR 6-8 FINANCIAL LIT ENR ST
423133	HS FIN LIT DIG WLD ST
423134	FINANCIAL LIT
423222	GUITAR CON ENR
423223	ELECTRIC GUITAR CON ENR
423224	ELECTRIC BASS CON ENR
423225	UKELELE CON ENR
423304	GR 6-8 MIND STAY FIT ST
423305	GR 9-12 MIND STAY FIT ST
423308	MS WELL MIND & BODY
423608	MS SPACE EXPL ENRICH
423610	HS SPACE EXPL ENRICH
423614	GR 6-8 ENDGRD ANIMALS ENR ST
423622	MS STEM ENRICH
423623	STEM CREATOR PACK
423624	STEM INNOVATOR PACK
423632	GR6-8 FLYING CLASSROOM
423633	STEM CREATOR PACK GR7-8
423635	YA HABLA! LATINX CULTURE
423636	MS SPORTS & ENG ENR
423640	MS INTRO TO ROBOTICS
423642	HS INTRO TO ROBOTICS
423701	GR 6-8 STU EMP&LEAD ST
423702	GR 9-12 STU EMP&LEAD ST
423703	MS LEADERSHIP ENR
423704	HS LEADERSHIP ENR
423710	HS TITANIC ENRICH ST



COURSE	
NUMBER	COURSE NAME
423711	MS K-POP
423714	GR 6-8 EXPLR HIP HOP ENR
423715	GR 9-12 EXPLR HIP HOP ENR
423718	MS ART & ACTIVISM
423720	MS ARMENIAN HIST
423721	MS BLK/PAN AFR AMER HIST
423722	MS SALVADORAN HIST
423723	MS CHINESE HIST
423724	MS FILIPINO HIST
423725	MS JAPANESE HIST
423726	MS KOREAN HIST
423727	MS MEXICAN HIST
423743	GR 6-8 CULT HERITAGE ENR
423810	QUMANITY ART LAB ENR
423811	STRASBERG METHOD ENR
423815	MS PLAYWR & ACTING ENR
423818	HEROS JOURNEY MS
424106	COS GRADE 6
424116	COS MS ELA 6 SUM INTRVN
424117	COS MS ELA 7 SUM INTRVN
424118	COS MS ELA 8 SUM INTRVN
424126	COS MS MATH 6 SUM INTRVN
424127	COS MS MATH 7 SUM INTRVN
424128	COS MS MATH 8 SUM INTRVN
424410	HS NJROTC ENRICH ST
425101	MS AIRTUTORS ELA VT
425102	MS AIRTUTORS MATH VT
425105	MS CARNEGIE ELA VT
425106	MS CARNEGIE MATH VT
425107	MS CIGNITION ELA VT
425108	MS CIGNITION MATH VT
425109	MS HEYTUTOR ELA IP
425110	MS HEYTUTOR MATH IP
425111	MS HEYTUTOR ELA VT
425112	MS HEYTUTOR MATH VT
425117	MS STUDYSMART ELA IP

_	
COURSE	
NUMBER	COURSE NAME
425118	MS STUDYSMART MATH IP
425119	MS STUDYSMART ELA VT
425120	MS STUDYSMART MATH VT
425121	MS TUTOREDBYTCHRS ELA VT
425122	MS TUTOREDBYTCHRS MATH VT
425123	MS TUTORME ELA IP
425124	MS TUTORME MATH IP
425125	MS TUTORME ELA VT
425126	MS TUTORME MATH VT
425127	MS AIRTUTORS ELA HBVT
425128	MS AIRTUTORS MATH HBVT
425131	MS BOOKNOOK ELA HBVT
425132	MS BOOKNOOK MATH HBVT
425133	MS CARNEGIE ELA HBVT
425134	MS CARNEGIE MATH HBVT
425135	MS CIGNITION ELA HBVT
425136	MS CIGNITION MATH HBVT
425137	MS LRNG ALLY ELA HBVT
425138	MS LRNG ALLY MATH HBVT
425139	MS TUTORME ELA HBVT
425140	MS TUTORME MATH HBVT
425144	MS BOOKNOOK ELA VT
425145	MS ONEONONE LRNG ELA IP
425146	MS ONEONONE LRNG MATH IP
425147	MS STUDYSMART ELA HBVT
425148	MS STUDYSMART MATH HBVT
425149	MS SYLVAN LRNG ELA IP
425150	MS SYLVAN LRNG MATH IP
425151	MS STUDENTNEST ELA IP
425152	MS STUDENTNEST MATH IP
425153	MS STUDENTNEST ELA VT
425154	MS STUDENTNEST MATH VT
425155	MS TREEKNOW ELA IP
425156	MS TREEKNOW MATH IP
425157	MS THRIVE ELA IP
425158	MS THRIVE MATH IP



COURSE	
NUMBER	COURSE NAME
425159	MS BRAINFUSE ELA VT
425160	MS BRAINFUSE MATH VT
425161	MS BOOKNOOK MATH VT
425201	HS AIRTUTORS ELA VT
425202	HS AIRTUTORS MATH VT
425203	HS AIRTUTORS SCI VT
425204	HS CARNEGIE ELA VT
425205	HS CARNEGIE MATH VT
425206	HS CARNEGIE SCI VT
425207	HS CIGNITION ELA VT
425208	HS CIGNITION MATH VT
425209	HS CIGNITION SCI VT
425210	HS HEYTUTOR ELA IP
425211	HS HEYTUTOR MATH IP
425212	HS HEYTUTOR SCI IP
425213	HS HEYTUTOR ELA VT
425214	HS HEYTUTOR MATH VT
425215	HS HEYTUTOR SCI VT
425220	HS STUDYSMART ELA IP
425221	HS STUDYSMART MATH IP
425222	HS STUDYSMART SCI IP
425223	HS STUDYSMART ELA VT
425224	HS STUDYSMART MATH VT
425225	HS STUDYSMART SCI VT
425226	HS TUTOREDBYTCHRS ELA VT
425227	HS TUTOREDBYTCHRS MATH VT
425228	HS TUTOREDBYTCHRS SCI VT
425229	HS TUTORME ELA IP
425230	HS TUTORME MATH IP
425231	HS TUTORME SCI IP
425232	HS TUTORME ELA VT
425233	HS TUTORME MATH VT
425234	HS TUTORME SCI VT
425237	HS AIRTUTORS ELA HBVT
425238	HS AIRTUTORS MATH HBVT
425241	HS BOOKNOOK ELA HBVT

COURSE	
NUMBER	COURSE NAME
425242	HS BOOKNOOK MATH HBVT
425243	HS CARNEGIE ELA HBVT
425244	HS CARNEGIE MATH HBVT
425245	HS CIGNITION ELA HBVT
425246	HS CIGNITION MATH HBVT
425247	HS LRNG ALLY ELA HBVT
425248	HS LRNG ALLY MATH HBVT
425249	HS TUTORME ELA HBVT
425250	HS TUTORME MATH HBVT
425251	HS ONEONONE LRNG ELA IP
425252	HS ONEONONE LRNG MATH IP
425253	HS STUDYSMART ELA HBVT
425254	HS STUDYSMART MATH HBVT
425255	HS SYLVAN LRNG ELA IP
425256	HS SYLVAN LRNG MATH IP
425257	HS STUDENTNEST ELA IP
425258	HS STUDENTNEST MATH IP
425259	HS STUDENTNEST ELA VT
425260	HS STUDENTNEST MATH VT
425261	HS TREEKNOW ELA IP
425262	HS TREEKNOW MATH IP
425263	HS THRIVE ELA IP
425264	HS THRIVE MATH IP
425265	HS BRAINFUSE ELA VT
425266	HS BRAINFUSE MATH VT
425303	ETO MS RES SUB ELA INTRV
425304	ETO MS RES SUB MATH INTRV
426002	MS ACCELERATION DAYS
426003	HS ACCELERATION DAYS
426009	SPRING LOCAL DESIGN MS
426010	SPRING LOCAL DESIGN HS
429203	HS WORK-READ DIG AGE
429210	HS ENVIRO SRVC LRNG ENR
429211	HS SOC JUST SRVC LRNG ENR
429221	JUNIOR COLLEGE JOURNAL
429222	SENIOR COLLEGE JOURNAL



COURSE	
NUMBER	COURSE NAME
429949	SERVICE LEARN
431360	ASL/ENG BI-LING ED:LITERACY
431361	ASL/ENG BI-LING ED:LEVEL 1
431362	ASL/ENG BI-LING ED:LEVEL 2
431363	ASL/ENG BI-LING ED:LEVEL 3
490053	MS ESY TUTOR (AC)
490054	MS ESY TUTOR (CC)
490055	HS ESY TUTOR (AC)
490056	HS ESY TUTOR (CC)
500150	ESL MULTI/ED
500170	ESL/CITIZENSHI
500178	VESL/SKLS FOR CAR SUCCESS
500179	VESL/SKLS FOR CAR SUC I-LOW
500180	ESL/CITIZEN400
500451	ESL/INT CONVER
500452	ESL/ML PRONUNI
500453	ESL/INT VOCAB
500455	ESL/INTERNT/CB
500456	ESL/TUTR EL/CB
500457	ESL/ML CBET 1
500458	ESL/ML CBET 2
530360	ADULT BE: ECP
617100	LL SUMMER BRIDGE
617110	CTE HS EMER PREP ENR
617111	CTE HS INTRO HLTH SCI ENR
617112	CTE HS CHILD DEV ENR
617113	CTE HS CYBER CAREERS ENR
617114	CTE MS ENGIN EXPL ENR
617115	CTE HS AGRI CAREERS ENR
617116	CTE HS BUS SURV SKILLS ENR
617117	CTE HS SPACE FOOD ENR
617118	SELMA 101-VOTING RIGHTS
617119	MS TEEN INNOV & ENTRP
617120	CTE 2D GAME DESIGN MS
617121	CTE MY FUTURE CAREER MS
617122	CTE EXPLR OF TRANS

COLUDEE	1
COURSE NUMBER	COURSE NAME
617123	HS TEEN INNOV & ENTRP
700149	HIGH SCHOOL EQUIVALENCY TEST
700149	CTE/EDU & CAREER PLANNING
	<i>'</i>
701700	ESL CAREER EXP
701701	ESL CITIZEN DATU
701702	ESL CITIZEN PATH
706501	IET/PRE GRAPH DSN FUNDAMENTALS
726501	IET/PRE-PHOTOVOLTAIC
727501	IET/PRE-ELECTRICIAN
751501	IET/PRE-ACCOUNTING
753501	IET/PRE-ADMIN ASSISTANT
753502	IET/PRE-COMP OPERATIONS
761501	IET PRE-HEA INFO TECHNOLOGY
771590	CULART SERVSAF
774001	IET/PRE-MED ASSISTANT
774501	IET/PRE-PHYSICAL THERAPY
775001	IET/PRE-CERT NURSING ASSISTANT
775055	EMER MED TC/RE
776501	IET/PRE-NETWORKING
778070	HOME HEALTH AIDE SUPP
779001	IET/PRE-PHARM TECHNICIAN
781001	IET/PRE-MANICURE
785001	IET/PRE-CULINARY ARTS
788550	CAMPUS AIDE
796070	AUTO TEC SMOG
799001	IET/PRE-AUTO TECHNOLOGY
799091	WO FORKLIFT FUND
799092	WO FORKLIFT OPS
799093	WO FORKLIFT CERT
	1



APPENDIX 3 – 2017-18 Class Size (Base)

ATTACHMENT A - Teacher Norm Tables for Magnet Schools and Centers designated as PHBAO (Magnet II)

TABLE 1P: Kindergarten, plus Grades 1,2 and 3 for PHBAO Magnet Schools and Centers (Magnet II)

This table provides an overall teacher ratio of 24:1 in K-3 classes at PHBAO Magnet Schools and Centers. For schools with TE students, allocation for TK-3 is based on the **net** of TK-3 enrollment after deducting the enrollment used for TE norm teacher calculation.

A CTIVE	ENIC	ROLLMENT		ACTIVE I	ENIDO	DLLMENT	
ACTIVE	EINF	COLLIVIEINI	NUMBER OF	ACTIVE	INKC	JLLIVIENI	NUMBER OF
FROM		TO	TEACHERS	FROM		TO	TEACHERS
1	ı	24	1	481	-	504	21
25	1	48	2	505	-	528	22
49	1	72	3	529	-	552	23
73	1	96	4	553	-	576	24
97	1	120	5	577	-	600	25
121	1	144	6	601	-	624	26
145	1	168	7	625	-	648	27
169	-	192	8	649	-	672	28
193	1	216	9	673	-	696	29
217	-	240	10	697	-	720	30
241	1	264	11	721	-	744	31
265	-	288	12	745	-	768	32
289	-	312	13	769	-	792	33
313	1	336	14	793	-	816	34
337	-	360	15	817	-	840	35
361	1	384	16	841	-	864	36
385	1	408	17	865	-	888	37
409	1	432	18	889	-	912	38
433	1	456	19	913	-	936	39
457	1	480	20	937	-	960	40



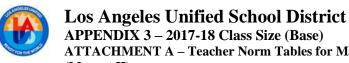
APPENDIX 3 – 2017-18 Class Size (Base)

ATTACHMENT A - Teacher Norm Tables for Magnet Schools and Centers designated as PHBAO (Magnet II)

TABLE 2P: Grades 4-5/(6) for PHBAO Magnet Schools and Centers (Magnet II)

This table provides an overall teacher ratio of 30.5:1 based on total enrollment in grades 4-5/(6) at PHBAO Magnet Schools and Centers.

ACTIVE	ENF	ROLLMENT	NUMBER OF	ACTIVE	ENRO	DLLMENT	NUMBER OF
FROM		ТО	TEACHERS	FROM		ТО	TEACHERS
1	-	31	1	611	-	641	21
32	-	61	2	642	-	671	22
62	-	92	3	672	-	702	23
93	1	122	4	703	-	732	24
123	1	153	5	733	-	763	25
154	1	183	6	764	-	793	26
184	1	214	7	794	-	824	27
215	1	244	8	825	-	854	28
245	1	275	9	855	-	885	29
276	1	305	10	886	-	915	30
306	-	336	11	916	-	946	31
337	-	366	12	947	-	976	32
367	1	397	13	977	-	1,007	33
398	-	427	14	1,008	-	1,037	34
428	1	458	15	1,038	-	1,068	35
459	-	488	16	1,069	-	1,098	36
489	-	519	17	1,099	-	1,129	37
520	-	549	18	1,130	-	1,159	38
550	-	580	19	1,160	-	1,190	39
581	-	610	20	1,191	-	1,220	40



ATTACHMENT A – Teacher Norm Tables for Magnet Schools and Centers designated as PHBAO (Magnet II)

TABLE 3P: Grades 6-8 for PHBAO Magnet Schools and Centers (Magnet II)

This table provides an overall teacher ratio based on a maximum class size of 34:1 based on total enrollment in grades 6-8 for schools identified as PHBAO Magnet Schools and Centers. It includes provision for one daily conference period for each teacher.

ACTIVE	ENRO	LLMENT	NUMBER OF	ACTIVE	ENRC	LLMENT	NUMBER OF
FROM		TO	TEACHERS	FROM		ТО	TEACHERS
1	-	28	1	1,049	_	1,076	38
29	-	56	2	1,077	-	1,105	39
57	-	85	3	1,106	-	1,133	40
86	-	113	4	1,134	_	1,161	41
114	-	141	5	1,162	-	1,190	42
142	-	170	6	1,191	-	1,218	43
171	-	198	7	1,219	-	1,246	44
199	-	226	8	1,247	-	1,275	45
227	-	255	9	1,276	-	1,303	46
256	-	283	10	1,304	_	1,331	47
284	-	311	11	1,332	-	1,360	48
312	-	340	12	1,361	-	1,388	49
341	-	368	13	1,389	-	1,416	50
369	-	396	14	1,417	-	1,445	51
397	-	425	15	1,446	-	1,473	52
426	-	453	16	1,474	-	1,501	53
454	-	481	17	1,502	-	1,530	54
482	-	510	18	1,531	-	1,558	55
511	-	538	19	1,559	-	1,586	56
539	-	566	20	1,587	-	1,615	57
567	-	595	21	1,616	-	1,643	58
596	-	623	22	1,644	-	1,671	59
624	-	651	23	1,672	-	1,700	60
652	-	680	24	1,701	-	1,728	61
681	-	708	25	1,729	-	1,756	62
709	-	736	26	1,757	-	1,785	63
737	-	765	27	1,786	-	1,813	64
766	-	793	28	1,814	-	1,841	65
794	-	821	29	1,842	-	1,870	66
822	-	850	30	1,871	-	1,898	67
851	-	878	31	1,899	-	1,926	68
879	-	906	32	1,927	-	1,955	69
907	-	935	33	1,956	-	1,983	70
936	-	963	34	1,984	-	2,011	71
964	-	991	35	2,012	-	2,040	72
992	_	1,020	36	2,041	-	2,068	73
1,021	-	1,048	37	2,069	-	2,096	74



APPENDIX 3 – 2017-18 Class Size (Base)

ATTACHMENT A - Teacher Norm Tables for Magnet Schools and Centers designated as PHBAO (Magnet II)

TABLE 4P: Grades 9-12 for PHBAO Magnet Schools and Centers (Magnet II)

This table provides an overall teacher ratio based on a maximum class size of 34:1 based on total enrollment in grades 9-12 for schools identified as PHBAO Magnet Schools and Centers. It includes provision for one daily conference period for each teacher

ACTIVE	ENRO	LLMENT	NUMBER OF	ACTIVE	ENRO	LLMENT	NUMBER OF
FROM		ТО	TEACHERS	FROM		ТО	TEACHERS
1	-	33	1	1,116	-	1,143	40
34	-	61	2	1,144	-	1,171	41
62	-	90	3	1,172	-	1,200	42
91	-	118	4	1,201	-	1,228	43
119	-	146	5	1,229	-	1,256	44
147	-	175	6	1,257	-	1,285	45
176	-	203	7	1,286	-	1,313	46
204	-	231	8	1,314	-	1,341	47
232	-	260	9	1,342	-	1,370	48
261	-	288	10	1,371	-	1,398	49
289	-	316	11	1,399	-	1,426	50
317	_	345	12	1,427	-	1,455	51
346	-	373	13	1,456	-	1,483	52
374	-	401	14	1,484	-	1,511	53
402	_	430	15	1,512	-	1,540	54
431	_	458	16	1,541	-	1,568	55
459	_	486	17	1,569	-	1,596	56
487	-	515	18	1,597	-	1,625	57
516	_	543	19	1,626	-	1,653	58
544	-	571	20	1,654	-	1,681	59
572	-	600	21	1,682	-	1,710	60
601	-	628	22	1,711	-	1,738	61
629	_	656	23	1,739	-	1,766	62
657	_	685	24	1,767	-	1,795	63
686	-	713	25	1,796	-	1,823	64
714	-	741	26	1,824	-	1,851	65
742	-	770	27	1,852	-	1,880	66
771	-	798	28	1,881	-	1,908	67
799	-	826	29	1,909	-	1,936	68
827	-	860	30	1,937	-	1,965	69
861	-	888	31	1,966	-	1,993	70
889	-	916	32	1,994	-	2,021	71
917	-	945	33	2,022	-	2,050	72
946	-	973	34	2,051	-	2,078	73
974	-	1,001	35	2,079	-	2,106	74
1,002	-	1,030	36	2,107	-	2,135	75
1,031	-	1,058	37	2,136	-	2,163	76
1,059	-	1,086	38	2,164	-	2,191	77
1,087	-	1,115	39	2,192	-	2,220	78

 $\label{eq:attachment} \textbf{ATTACHMENT B} - \textbf{Teacher Norm Tables for Magnet Schools and Centers designated as Non-PHBAO (Magnet I)}$

TABLE 1D: Kindergarten, plus Grades 1,2 and 3 for Non-PHBAO Magnet Schools and Centers (Magnet I)

This table provides an overall teacher ratio of 24:1 in K-3 classes at Non-PHBAO Magnet Schools and Centers. For schools with TE students, allocation for TK-3 is based on the <u>net</u> of TK-3 enrollment after deducting the enrollment used for TE norm teacher calculation.

ACTIVE	E ENF	ROLLMENT	NUMBER OF	ACTIVI	E ENI	ROLLMENT	NUMBER OF
FROM		ТО	TEACHERS	FROM		ТО	TEACHERS
1	-	24	1	481	-	504	21
25	-	48	2	505	-	528	22
49	-	72	3	529	-	552	23
73	-	96	4	553	-	576	24
97	-	120	5	577	-	600	25
121	-	144	6	601	-	624	26
145	-	168	7	625	-	648	27
169	-	192	8	649	-	672	28
193	-	216	9	673	-	696	29
217	-	240	10	697	-	720	30
241	-	264	11	721	-	744	31
265	-	288	12	745	-	768	32
289	-	312	13	769	-	792	33
313	-	336	14	793	-	816	34
337	-	360	15	817	-	840	35
361	-	384	16	841	-	864	36
385	-	408	17	865	-	888	37
409	-	432	18	889	-	912	38
433	-	456	19	913	-	936	39
457	-	480	20	937	-	960	40



APPENDIX 3 – 2017-18 Class Size (Base)

ATTACHMENT B – Teacher Norm Tables for Magnet Schools and Centers designated as Non-PHBAO (Magnet I)

TABLE 2D: Grades 4-5/(6) for Non-PHBAO Magnet Schools and Centers (Magnet I)

This table provides an overall teacher ratio of 34:1 based on total enrollment in grades 4-5/(6) at Non-PHBAO Magnet Schools and Centers.

ACTIVE	ENRC	DLLMENT	NUMBER OF	ACTIVE E	ENROL	LMENT	NUMBER OF
FROM		ТО	TEACHERS	FROM		ТО	TEACHERS
1	-	34	1	681	-	714	21
35	-	68	2	715	-	748	22
69	-	102	3	749	-	782	23
103	-	136	4	783	-	816	24
137	-	170	5	817	-	850	25
171	-	204	6	851	-	884	26
205	-	238	7	885	-	918	27
239	-	272	8	919	-	952	28
273	-	306	9	953	-	986	29
307	-	340	10	987	-	1,020	30
341	-	374	11	1,021	-	1,054	31
375	-	408	12	1,055	-	1,088	32
409	-	442	13	1,089	-	1,122	33
443	-	476	14	1,123	-	1,156	34
477	-	510	15	1,157	-	1,190	35
511	-	544	16	1,191	-	1,224	36
545	-	578	17	1,225	-	1,258	37
579	-	612	18	1,259	-	1,292	38
613	-	646	19	1,293	-	1,326	39
647	-	680	20	1,327	-	1,360	40



APPENDIX 3 – 2017-18 Class Size (Base)

ATTACHMENT B - Teacher Norm Tables for Magnet Schools and Centers designated as Non-PHBAO (Magnet I)

TABLE 3D: Grades 6-8 for Non-PHBAO Magnet Schools and Centers (Magnet I)

This table provides an overall teacher ratio based on a maximum class size of 36.5:1 based on total enrollment in grades 6-8 for schools identified as Non-PHBAO Magnet Schools and Centers. It includes provision for one daily conference period for each teacher.

ACTIVE	ENRO	LLMENT	NUMBER OF	ACTIVE	ENRO	LLMENT	NUMBER OF
FROM		ТО	TEACHERS	FROM		ТО	TEACHERS
1	-	30	1	1,126	-	1,155	38
31	-	60	2	1,156	-	1,186	39
61	-	91	3	1,187	-	1,216	40
92	_	121	4	1,217	-	1,247	41
122	-	152	5	1,248	-	1,277	42
153	-	182	6	1,278	-	1,307	43
183	-	212	7	1,308	-	1,338	44
213	-	243	8	1,339	-	1,368	45
244	-	273	9	1,369	-	1,399	46
274	-	304	10	1,400	-	1,429	47
305	-	334	11	1,430	-	1,460	48
335	-	365	12	1,461	-	1,490	49
366	-	395	13	1,491	-	1,520	50
396	-	425	14	1,521	-	1,551	51
426	-	456	15	1,552	-	1,581	52
457	-	486	16	1,582	-	1,612	53
487	-	517	17	1,613	-	1,642	54
518	-	547	18	1,643	-	1,672	55
548	-	577	19	1,673	-	1,703	56
578	-	608	20	1,704	-	1,733	57
609	-	638	21	1,734	-	1,764	58
639	-	669	22	1,765	-	1,794	59
670	-	699	23	1,795	-	1,825	60
700	-	730	24	1,826	-	1,855	61
731	-	760	25	1,856	-	1,885	62
761	-	790	26	1,886	-	1,916	63
791	-	821	27	1,917	-	1,946	64
822	-	851	28	1,947	-	1,977	65
852	-	882	29	1,978	-	2,007	66
883	-	912	30	2,008	-	2,037	67
913	-	942	31	2,038	-	2,068	68
943	-	973	32	2,069	-	2,098	69
974	-	1,003	33	2,099	-	2,129	70
1,004	-	1,034	34	2,130	-	2,159	71
1,035	-	1,064	35	2,160	-	2,190	72
1,065	-	1,095	36	2,191	-	2,220	73
1,096	-	1,125	37	2,221	-	2,250	74



Los Angeles Unified School District APPENDIX 3 – 2017-18 Class Size (Base)

 $\label{eq:attachment} \textbf{ATTACHMENT B} - \textbf{Teacher Norm Tables for Magnet Schools and Centers designated as Non-PHBAO (Magnet I)}$

TABLE 4D: Grades 9-12 for Non-PHBAO Magnet Schools and Centers (Magnet I)

This table provides an overall teacher ratio based on a maximum class size of 36.5:1 based on total enrollment in grades 9-12 for schools identified as Non-PHBAO Magnet Schools and Centers. It includes provision for one daily conference period for each teacher.

ACTIVE	ENRO	LLMENT	NUMBER OF	ACTIVE	ENRO	LLMENT	NUMBER OF
FROM		TO	TEACHERS	FROM		ТО	TEACHERS
1	-	35	1	1,197	-	1,226	40
36	-	65	2	1,227	-	1,257	41
66	-	96	3	1,258	-	1,287	42
97	-	126	4	1,288	-	1,317	43
127	-	157	5	1,318	-	1,348	44
158	-	187	6	1,349	-	1,378	45
188	-	217	7	1,379	-	1,409	46
218	-	248	8	1,410	-	1,439	47
249	-	278	9	1,440	-	1,470	48
279	-	309	10	1,471	-	1,500	49
310	-	339	11	1,501	-	1,530	50
340	-	370	12	1,531	-	1,561	51
371	-	400	13	1,562	-	1,591	52
401	-	430	14	1,592	-	1,622	53
431	-	461	15	1,623	-	1,652	54
462	-	491	16	1,653	-	1,682	55
492	-	522	17	1,683	-	1,713	56
523	-	552	18	1,714	-	1,743	57
553	-	582	19	1,744	-	1,774	58
583	-	613	20	1,775	-	1,804	59
614	-	643	21	1,805	-	1,835	60
644	-	674	22	1,836	-	1,865	61
675	-	704	23	1,866	-	1,895	62
705	-	735	24	1,896	-	1,926	63
736	-	765	25	1,927	-	1,956	64
766	-	795	26	1,957	-	1,987	65
796	-	826	27	1,988	-	2,017	66
827	-	856	28	2,018	-	2,047	67
857	-	887	29	2,048	-	2,078	68
888	-	922	30	2,079	-	2,108	69
923	-	952	31	2,109	-	2,139	70
953	-	983	32	2,140	-	2,169	71
984	_	1,013	33	2,170	_	2,200	72
1,014	-	1,044	34	2,201	-	2,230	73
1,045	-	1,074	35	2,231	-	2,260	74
1,075	-	1,105	36	2,261	-	2,291	75
1,106	-	1,135	37	2,292	-	2,321	76
1,136	-	1,165	38	2,322	-	2,352	77
1,166	-	1,196	39	2,353	-	2,382	78

Region	Home School Center Code	School Cost Center Code	School Name	School Type	Norm Cat
East	1230801	1230801	Ride El Smart Acad	Elementary School	РНВАО
East	1254201	1254201	White El	Elementary School	РНВАО
East	1254201	1254202	White ES Visual Arts Magnet	Magnet Ctr -Elementary	Magnet 2
East	1267101	1267101	Bushnell Way El	Elementary School	PHBAO
East	1267101	1267102	Bushnell Way El DL Two-Way Im Spanish	Dual Language Ctr - Elementary	РНВАО
East	1393201	1393201	49th St El	Elementary School	PHBAO
East	1443801	1443801	Harrison El	Elementary School	PHBAO
East	1443801	1443802	Harrison El DL Two-Way Im Spanish	Dual Language Ctr - Elementary	PHBAO
East	1453401	1453401	Hillside El	Elementary School	PHBAO
East	1456201	1456201	Holmes El	Elementary School	РНВАО
East	1457501	1457501	Hooper El	Elementary School	РНВАО
East	1457501	1457502	Hooper El DL Two-Way Im Spanish	Dual Language Ctr - Elementary	РНВАО
East	1468101	1468101	Harmony El	Elementary School	PHBAO
East	1468101	1468102	Harmony El DL Two-Way Im Spanish	Dual Language Ctr - Elementary	РНВАО
East	1506801	1506801	Main St El	Elementary School	PHBAO
East	1506801	1506802	Main St El DL Two-Way Im Spanish	Dual Language Ctr - Elementary	РНВАО
East	1543801	1543801	Murchison El	Elementary School	PHBAO
East	1546601	1546601	Nevin El	Elementary School	PHBAO
East	1668501	1668501	Sheridan St El	Elementary School	PHBAO
East	1668501	1668502	Sheridan El DL Two-Way Im Spanish	Dual Language Ctr - Elementary	РНВАО
East	1721901	1721901	Trinity El	Elementary School	PHBAO
East	1721901	1721902	Trinity St El DL Two-Way Im Spanish	Dual Language Ctr - Elementary	PHBAO
East	1728801	1728801	28th St El	Elementary School	PHBAO
East	1728801	1728802	28th St El DL One-Way Im Spanish	Dual Language Ctr - Elementary	PHBAO
East	1764001	1764001	Chavez El	Elementary School	PHBAO
East	1772201	1772201	Dr. Maya Angelou Community Senior High	Senior High School	PHBAO
East	1775201	1775201	Solis Learning Acad	Senior High School	РНВАО
East	1809401	1809401	Carver MS	Middle School	PHBAO
East	1815101	1815101	Gage MS	Middle School	РНВАО
East	1815101	1815102	Gage MS STEAM Magnet	Magnet Ctr -Middle School	Magnet 2

	Home School	School Cost			
Region	Center Code	Center Code	School Name	School Type	Norm Cat
East	1815301	1815301	Southeast MS	Middle School	PHBAO
East	1815301	1815302	Southeast MS DREAMS Magnet	Magnet Ctr -Middle School	Magnet 2
East	1820001	1820001	Los Angeles Acad MS	Middle School	PHBAO
East	1820001	1820002	Los Angeles Academy STEAM Magnet	Magnet Ctr -Middle School	Magnet 2
East	1852701	1852701	Contreras LC Soc Jus	Senior High School	PHBAO
East	1871401	1871401	Jefferson SH	Senior High School	РНВАО
North	1247001	1247001	Blythe El	Elementary School	РНВАО
North	1272601	1272601	Camellia El	Elementary School	РНВАО
North	1272601	1272602	Camellia Ave El DL Two-Way Im Spanish	Dual Language Ctr - Elementary	РНВАО
North	1357601	1357601	Parks LC	Elementary School	РНВАО
North	1432901	1432901	Haddon El	Elementary School	PHBAO
North	1432901	1432902	Haddon Av ES STEAM Magnet	Magnet Ctr -Elementary	Magnet 2
North	1488101	1488101	Limerick El	Elementary School	PHBAO
North	1488101	1488102	Limerick Ave El DL Two-Way Im Spanish	Dual Language Ctr - Elementary	РНВАО
North	1544601	1544601	Napa El	Elementary School	PHBAO
North	1544601	1544602	Napa St El DL Two-Way Im Spanish	Dual Language Ctr - Elementary	PHBAO
North	1738401	1738401	Valerio El	Elementary School	PHBAO
North	1738401	1738402	Valerio El DLC	Elementary School	PHBAO
North	1740401	1740401	Santana Arts Academy	Elementary School	PHBAO
North	1740401	1740402	Santana Arts Acad DL Two-Way Im Spanish	Dual Language Ctr - Elementary	PHBAO
North	1743201	1743201	Columbus Ave El	Elementary School	PHBAO
North	1822801	1822801	Maclay MS	Middle School	PHBAO
North	1828301	1828301	Northridge MS	Middle School	РНВАО
North	1828301	1828303	Northridge MS Medical/Health Careers Mag	Magnet Ctr -Middle School	Magnet 2
North	1828301	1828304	Northridge MS Liberal Arts Magnet	Magnet Ctr -Middle School	Magnet 2
North	1836301	1836301	Sepulveda MS	Middle School	PHBAO
North	1836301	1836302	Francisco Sepulveda MS Gifted Magnet	Magnet Ctr -Middle School	Magnet 2
North	1836301	1836303	Sepulveda MS Kine/Sports Medicine Magnet	Magnet Ctr -Middle School	Magnet 2
North	1843401	1843401	Van Nuys MS	Middle School	PHBAO
North	1843401	1843402	Van Nuys MS STEAM Magnet	Magnet Ctr -Middle School	Magnet 2

	Home School	School Cost			
	Center	Center			Norm
Region	Code	Code	School Name	School Type	Cat
North	1861001	1861001	Panorama SH	Senior High School	PHBAO
Nisantha	1001001	1001007	Device and LIC Consider Mandallines Took Manager	Manuat Ctu Caning High	Magnet
North	1861001	1861007	Panorama HS Sports Med/Info Tech Magnet	Magnet Ctr -Senior High	2 Magnet
North	1861001	1861008	Panorama HS Gifted STEAM Magnet	Magnet Ctr -Senior High	2
			<u> </u>		Magnet
North	1861001	1861009	Panorama HS Social Justice/Lead Magnet	Magnet Ctr -Senior High	2
South	1231101	1231101	Poindexter Lamotte El	Elementary School	PHBAO
				Dual Language Ctr -	
South	1231101	1231102	LaMotte El DL Two-Way Im Spanish	Elementary	PHBAO
South	1231201	1231201	Lawson Acad A/M/S	Elementary School	PHBAO
South	1261601	1261601	Budlong El	Elementary School	PHBAO
South	1294501	1294501	Century Park El	Elementary School	PHBAO
South	1308201	1308201	Cimarron El	Elementary School	PHBAO
					Magnet
South	1308201	1308202	Cimarron Av ES STEAM Magnet	Magnet Ctr -Elementary	2
South	1317801	1317801	Coliseum El	Elementary School	PHBAO
South	1320501	1320501	Compton El	Elementary School	PHBAO
South	1379501	1379501	59th St El	Elementary School	PHBAO
South	1380801	1380801	52nd St El	Elementary School	PHBAO
South	1395901	1395901	42nd St El	Elementary School	PHBAO
				Dual Language Ctr -	
South	1395901	1395902	42nd St El DL World Lang Im Spanish	Elementary	PHBAO
South	1427401	1427401	Grape El	Elementary School	PHBAO
South	1452801	1452801	Hillcrest Dr El	Elementary School	PHBAO
C	4.50004	4.450000		NA COURT	Magnet
South	1452801	1452802	Hillcrest Drive Elementary Music Magnet	Magnet Ctr -Elementary Dual Language Ctr -	2
South	1452801	1452803	Hillcrest Dr El DL Two-Way Im Spanish	Elementary	PHBAO
South	1465801	1465801	YES Academy	Elementary School	PHBAO
South	1478601	1478601	La Salle El	Elementary School	PHBAO
Journ	1470001	1470001	La Jane Li	Dual Language Ctr -	TTIBAC
South	1478601	1478602	La Salle El DL Two-Way Im Spanish	Elementary	PHBAO
South	1511001	1511001	Manhattan Place El	Elementary School	РНВАО
South	1511201	1511201	Jones PC	Primary Center	РНВАО
South	1511301	1511301	Mack El	Elementary School	PHBAO
		- 100.		Dual Language Ctr -	
South	1511301	1511302	Mack El DL Two-Way Im Spanish	Elementary	PHBAO
South	1532901	1532901	Miramonte El	Elementary School	PHBAO
South	1532901	1532902	Miramonte El DL Two-Way Im Spanish	Dual Language Ctr - Elementary	РНВАО

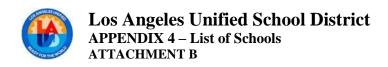
	Home School	School Cost			
	Center	Center			Norm
Region	Code	Code	School Name	School Type	Cat
South	1552101	1552101	95th St El	Elementary School	PHBAO
South	1558201	1558201	93rd St El	Elementary School	PHBAO
South	1558201	1558202	93rd St El DL Two-Way Im Spanish	Dual Language Ctr - Elementary	РНВАО
South	1558201	1558203	93rd St ES STEAM Magnet	Magnet Ctr -Elementary	Magnet 2
South	1563001	1563001	Normandie El	Elementary School	PHBAO
South	1563001	1563002	Normandie El DL Two-Way Im Spanish	Dual Language Ctr - Elementary	РНВАО
South	1569901	1569901	Norwood El	Elementary School	PHBAO
South	1578101	1578101	Flournoy El	Elementary School	PHBAO
South	1578101	1578102	Flournoy ES STEAM Magnet	Magnet Ctr -Elementary	Magnet 2
South	1578101	1578103	Flournoy El DL Two-Way Im Spanish	Dual Language Ctr - Elementary	РНВАО
South	1583601	1583601	109th St El	Elementary School	PHBAO
South	1584901	1584901	Griffith Joyner El	Elementary School	PHBAO
South	1584901	1584902	Griffith Joyner ES Visual/Perf Arts Mag	Magnet Ctr -Elementary	Magnet 2
South	1585701	1585701	107th St El	Elementary School	PHBAO
South	1585701	1585702	107th St ES STEAM Magnet	Magnet Ctr -Elementary	Magnet 2
South	1588401	1588401	112th St El	Elementary School	PHBAO
South	1653401	1653401	King Jr El	Elementary School	PHBAO
South	1653401	1653402	King Jr El DL Two-Way Im Spanish	Dual Language Ctr - Elementary	РНВАО
South	1663001	1663001	75th St El	Elementary School	PHBAO
South	1663001	1663002	75Th St El DL Two-Way Im Spanish	Dual Language Ctr - Elementary	PHBAO
South	1665801	1665801	Mc Kinley El	Elementary School	PHBAO
South	1686801	1686801	Obama Global Prep Acad	Span School	РНВАО
South	1686801	1686802	Obama GPA STEAM Magnet	Magnet Ctr -Middle School	Magnet 2
South	1712301	1712301	Bradley Glbl Awr Mag	Magnet School - ELEM	Magnet 2
South	1715101	1715101	Weemes El	Elementary School	РНВАО
South	1757401	1757401	Horace Mann UCLA Community School	Span School	PHBAO
South	1764401	1764401	West Athens El	Elementary School	РНВАО

	Home School Center	School Cost Center			Norm
Region	Code	Code	School Name	School Type	Cat
South	1766701	1766701	Dymally SH	Senior High School	PHBAO
South	1766701	1766702	Dymally HS Biomed Science/Research Mag	Magnet Ctr -Senior High	Magnet 2
South	1767101	1767101	Western Av Tech/Eng/Comm/Hum Magnet	Span Magnet School	Magnet 2
South	1786301	1786301	Woodcrest El	Elementary School	РНВАО
South	1802801	1802801	Audubon MS	Middle School	PHBAO
					Magnet
South	1802801	1802802	Audubon MS Gifted Magnet	Magnet Ctr -Middle School	2
South	1806001	1806001	Bethune MS	Middle School	PHBAO
South	1806001	1806002	Mary Mcleod Bethune MS Science/Tech/Math	Magnet Ctr -Middle School	Magnet 2
South	1811201	1811201	Drew MS	Middle School	РНВАО
South	1811201	1811202	Charles Drew MS Gifted Magnet	Magnet Ctr -Middle School	Magnet 2
South	1811301	1811301	Edison MS	Middle School	PHBAO
South	1816001	1816001	Gompers MS	Middle School	PHBAO
South	1816001	1816002	Gompers MS STEAM Magnet	Magnet Ctr -Middle School	Magnet 2
South	1817001	1817001	Harte Prep MS	Middle School	PHBAO
South	1823701	1823701	Markham MS	Middle School	PHBAO
South	1823701	1823701	Markham Hith CAR Mag	Magnet Ctr -Middle School	Magnet 2
South	1823701	1823703	Markham MS Visual/Performing Arts Magnet	Magnet Ctr -Middle School	Magnet 2
South	1825501	1825501	Muir MS	Middle School	PHBAO
South	1825501	1825502	John Muir MS Science/Tech/Math Magnet	Magnet Ctr -Middle School	Magnet 2
South	1859601	1859601	Crenshaw STEMM Mag	Magnet School - SHS	Magnet 2
South	1860001	1860001	Dorsey SH	Senior High School	РНВАО
South	1860001	1860002	Dorsey SH STEAM Magnet	Magnet Ctr -Senior High	Magnet 2
South	1860001	1860003	Dorsey HS Sports Medicine/Law Magnet	Magnet Ctr -Senior High	Magnet 2
South	1860001	1860009	Dorsey HS Firefighter/EMS Magnet	Magnet Ctr -Senior High	Magnet 2
South	1865001	1865001	Fremont SH	Senior High School	РНВАО
South	1865001	1865002	Fremont HS STEAM Magnet	Magnet Ctr -Senior High	Magnet 2

	Home School	School Cost			
Region	Center Code	Center Code	School Name	School Type	Norm Cat
South	1871301	1871301	Hawkins SH C/DAGS	Senior High School	PHBAO
South	1871301	1871302	Hawkins HS Critical Design/Gaming Magnet	Magnet Ctr -Senior High	Magnet 2
South	1872101	1872101	Jordan SH	Senior High School	PHBAO
South	1872101	1872107	Jordan HS Visual/Performing Arts Magnet	Magnet Ctr -Senior High	Magnet 2
South	1874301	1874301	Manual Arts SH	Senior High School	PHBAO
South	1874301	1874302	Manual Arts Col Prep	Magnet Ctr -Senior High	Magnet 2
South	1892801	1892801	Washington Prep SH	Senior High School	PHBAO
South	1892801	1892803	Washington Preparatory HS STEAM Magnet	Magnet Ctr -Senior High	Magnet 2
West	1208201	1208201	Alta Loma El	Elementary School	PHBAO
West	1208201	1208202	Alta Loma El DL Two-Way Im Spanish	Dual Language Ctr - Elementary	РНВАО
West	1217801	1217801	Aragon El	Elementary School	PHBAO
West	1238401	1238401	Politi El	Elementary School	PHBAO
West	1378101	1378101	54th St El	Elementary School	PHBAO
West	1498001	1498001	Pio Pico MS	Middle School	PHBAO
West	1617801	1617801	Ramona El	Elementary School	PHBAO
West	1803801	1803801	Bancroft MS	Middle School	PHBAO
West	1803801	1803802	Bancroft Per Art Mag	Magnet Ctr -Middle School	Magnet 2
West	1803801	1803803	Hubert Howe Bancroft MS Gifted STEAM Mag	Magnet Ctr -Middle School	Magnet 2
West	1823501	1823501	Marina Del Rey MS	Middle School	PHBAO
West	1823501	1823502	Marina Del Rey PA Mg	Magnet Ctr -Middle School	Magnet 2
West	1824501	1824501	Cochran MS	Middle School	PHBAO

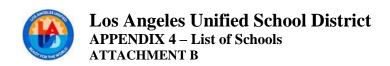
Danier	Home School Center	School Cost Center	Cabaal Nama	Cabaci Tuna	Norm
Region East	Code 1213701	Code 1213701	School Name Ann El	School Type Elementary School	Cat PHBAO
East	1249301	1249301	Breed El	Elementary School	РНВАО
				Elementary School	
East	1435601	1435601	Anton El	Dual Language Ctr -	PHBAO
East	1435601	1435602	Anton El DL Two-Way Im Spanish	Elementary	РНВАО
East	1468001	1468001	Lizarraga El	Elementary School	РНВАО
				Dual Language Ctr -	
East	1468001	1468002	Lizarraga El DL Two-Way Im Spanish	Elementary	PHBAO
East	1468501	1468501	Aurora El	Elementary School	PHBAO
Fact	1468501	1468502	Aurora El DL Two-Way Im Spanish	Dual Language Ctr -	PHBAO
East	1490401			Elementary	РНВАО
East	1490401	1490401	Logan Academy of Global Ecology	Span School Dual Language Ctr -	РПВАО
East	1490401	1490402	Logan Acad Globl Ecol Two-Way Im Spanish	Elementary	РНВАО
East	1538401	1538401	Monte Vista El	Elementary School	РНВАО
				•	Magnet
East	1538401	1538402	Monte Vista St ES Film/Comm Magnet	Magnet Ctr -Elementary	2
East	1684901	1684901	Soto El	Elementary School	PHBAO
East	1691801	1691801	State El	Elementary School	PHBAO
East	1691801	1691802	State St El DL Two-Way Im Spanish	Dual Language Ctr - Elementary	PHBAO
East	1758901	1758901	Wadsworth El	Elementary School	PHBAO
East	1777301	1777301	Torres Eng & Tech	Senior High School	PHBAO
	1804501	1804501	Castro MS	Middle School	PHBAO
East					
East	1805801	1805801	Liechty MS	Middle School	PHBAO
East	1806201	1806201	Clinton MS	Middle School	PHBAO Magnet
East	1806201	1806202	Clinton MS Medical/Health Careers Magnet	Magnet Ctr -Middle School	2
					Magnet
East	1806201	1806203	Clinton MS Police Academy Magnet	Magnet Ctr -Middle School	2
East	1854301	1854301	Belmont SH	Senior High School	PHBAO
East	1860601	1860601	Torres ELA PA Mag	Magnet School - SHS	Magnet 2
East	1877401	1877401	Contreras LC Glbl St	Senior High School	PHBAO
North	1354101	1354101	El Dorado El	Elementary School	PHBAO
North	1419201	1419201	Glenwood El	Elementary School	РНВАО
				Elementary School	
North	1477501	1477501	Langdon El	<u> </u>	PHBAO
North	1706801	1706801	Telfair El	Elementary School Dual Language Ctr -	PHBAO
North	1706801	1706802	Telfair Ave El DL Two-Way Im Spanish	Elementary	РНВАО

North	1789501	1789501	Valley Oaks Center for Enr Studies Mag	Span Magnet School	Magnet 2
North	Home School	School	valley Oaks Certier for Lift Studies Wag	Span Wagnet School	
Region	Center	Center Code	School Name	School Type	Norm Cat
North	1810201	1810201	Columbus MS	Middle School	PHBAO
North	1810201	1810202	Columbus MS M/S/Med	Magnet Ctr -Middle School	Magnet 2
North	1810201	1810203	Columbus MS Media Arts/Comm Magnet	Magnet Ctr -Middle School	Magnet 2
North	1811601	1811601	Romer MS	Middle School	РНВАО
North	1811601	1811602	Romer STEM Magnet	Magnet Ctr -Middle School	Magnet 2
North	1811601	1811603	Romer MS Gifted/Humanities Magnet	Magnet Ctr -Middle School	Magnet 2
North	1811701	1811701	Vista MS	Middle School	PHBAO
North	1811701	1811703	Vista MS Sports Med/College Prep Magnet	Magnet Ctr -Middle School	Magnet 2
North	1811701	1811704	Vista MS Gifted STEAM Magnet	Magnet Ctr -Middle School	Magnet 2
North	1811701	1811705	Vista MS Law/Gov/Social Just/Lead Magnet	Magnet Ctr -Middle School	Magnet 2
North	1814201	1814201	Fulton College Prep	Span School	PHBAO
North	1814201	1814204	Fulton Communication Arts/Music Magnet	Magnet Ctr-SPAN	Magnet 2
North	1823001	1823001	Madison MS	Middle School	PHBAO
North	1823001	1823002	Madison M/S/Med Mag	Magnet Ctr -Middle School	Magnet 1
North	1823001	1823003	Madison Computer Sci/Eng Design Magnet	Magnet Ctr -Middle School	Magnet 1
North	1835801	1835801	San Fernando MS	Middle School	PHBAO
North	1839601	1839601	Sun Valley ET Mag	Magnet School - MS	Magnet 2
North	1839601	1839602	Sun Valley ES Mag	Magnet Ctr -Middle School	Magnet 2
North	1839601	1839603	Sun Valley BSEL Mag	Magnet Ctr-SPAN	Magnet 2
North	1840601	1840601	Sutter MS	Middle School	PHBAO
North	1840601	1840602	Sutter MS STEAM Magnet	Magnet Ctr. Middle School	Magnet
North	1876801	1876801	Monroe SH	Magnet Ctr -Middle School Senior High School	PHBAO
INOLLI	1070001	1070001	MOHIOE STI	Senior riigii School	Magnet
North	1876801	1876802	Monroe Police Acd Mg	Magnet Ctr -Senior High	2
North	1876801	1876803	Monroe Law/Gov Mag	Magnet Ctr -Senior High	Magnet 2
North	1876801	1876812	Monroe SH Firefighter/EMS Magnet	Magnet Ctr -Senior High	Magnet 2



North 1890101 1890101 Chavez Learning Acad-Technology Prep Senior High School PHBAO

	Home School	School Cost			
	Center	Center			Norm
Region	Code	Code	School Name	School Type	Cat
South	1230101	1230101	De La Torre Jr El	Span School	PHBAO
	1000101				Magnet
South	1230101	1230102	De La Torre ES STEAM Magnet	Magnet Ctr -Elementary	2
South	1401401	1401401	Fries El	Elementary School	PHBAO
South	1532101	1532101	Miller El	Elementary School	PHBAO
South	1557501	1557501	96th St El	Elementary School	PHBAO
Courth	1557501	1557502	Octh Ct FI DI Tura Way In Spanish	Dual Language Ctr -	DLIBAO
South	1557501		96th St El DL Two-Way Im Spanish	Elementary	PHBAO
South	1615801	1615801	Purche El	Elementary School	PHBAO Magnet
South	1615801	1615802	Purche ES STEAM Magnet	Magnet Ctr -Elementary	2
South	1835201	1835201	Peary MS	Middle School	PHBAO
					Magnet
South	1835201	1835202	Peary MS STEAM Magnet	Magnet Ctr -Middle School	2
South	1835201	1835203	Peary MS Gifted Magnet	Magnet Ctr -Middle School	Magnet 2
South	1866401	1866401	Gardena SH	Senior High School	PHBAO
Journ	1000401	1000401	Gardena 311	Serior riigii Serioor	Magnet
South	1866401	1866402	Gardena HS Gobal Business Magnet	Magnet Ctr -Senior High	2
					Magnet
South	1866401	1866407	Gardena HS Law/Public Service Magnet	Magnet Ctr -Senior High	2
West	1212301	1212301	Angeles Mesa El	Elementary School	PHBAO
West	1212301	1212302	Angeles Mesa ES DREAMS Magnet	Magnet Ctr -Elementary	Magnet 2
West	1219201	1219201	Arlington Hts El	Elementary School	PHBAO
West	1213201	1219201	Annigion riss Er	Dual Language Ctr -	FIIDAO
West	1219201	1219202	Arlington Hts El DL Two-Way Im Spanish	Elementary	РНВАО
West	1236901	1236901	RFK Ambsdr Glbl Edu	Elementary School	РНВАО
				Dual Language Ctr -	
West	1236901	1236902	RFK Ambsdr Glbl DL One-Way Im Spanish	Elementary	PHBAO
West	1236901	1236903	RFK Ambsdr Glbl Ed DL Two-Way Im Korean	Dual Language Ctr - Elementary	PHBAO
West	1654901	1654901	Hollywood Elementary School	Elementary School	PHBAO
West	1777101	1777101	RFK Ambsdr Glbl Ldsh	Span School	PHBAO
******	1777101	1777101	RFK Comm Schs-New Open World Acad K-	Span School	TTIBAO
West	1778301	1778301	12	Span School	PHBAO



					Magnet
West	1782201	1782201	Windsor M/S Aero Mag	Magnet School - ELEM	2

Region	Home School Center Code	School Cost Center Code	School Name	School Type	Norm Cat
West	1822601	1822601	Le Conte MS	Middle School	PHBAO
West	1822601	1822602	Le Conte HEAT Magnet	Magnet Ctr -Middle School	Magnet 2
West	1848101	1848101	Webster MS	Middle School	PHBAO
West	1848101	1848102	Webster MS STEAM Magnet	Magnet Ctr -Middle School	Magnet 2
West	1869601	1869601	Bernstein SH	Senior High School	PHBAO
West	1869601	1869602	Bernstein HS Cine Arts/Creative Tech Mag	Magnet Ctr -Senior High	Magnet 2
West	1873601	1873601	Los Angeles SH	Senior High School	PHBAO
West	1873601	1873602	Los Angeles HS STEAM Magnet	Magnet Ctr -Senior High	Magnet 2
West	1874801	1874801	West Adams Prep SH	Senior High School	PHBAO
West	1874801	1874802	West Adams PHS Global Cuisine/Hosp. Magnet	Magnet Ctr -Senior High	Magnet 2
West	1874801	1874803	West Adams HS Police Academy Magnet	Magnet Ctr -Senior High	Magnet 2
West	1894301	1894301	WESM HIth/Sports Med	Magnet School - SHS	Magnet 2
West	1894301	1894309	Westchester Gifted/STEAM Magnet	Magnet Ctr -Senior High	Magnet 2
West	1894301	1894310	WESM Env Natrl Sci	Magnet Ctr -Senior High	Magnet 2