

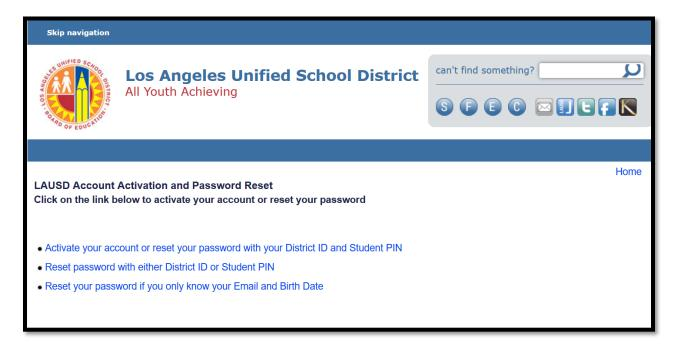
Click on https://mylogin.lausd.net or enter into your browser's URL.

From the MyLogin homepage, select "Student"



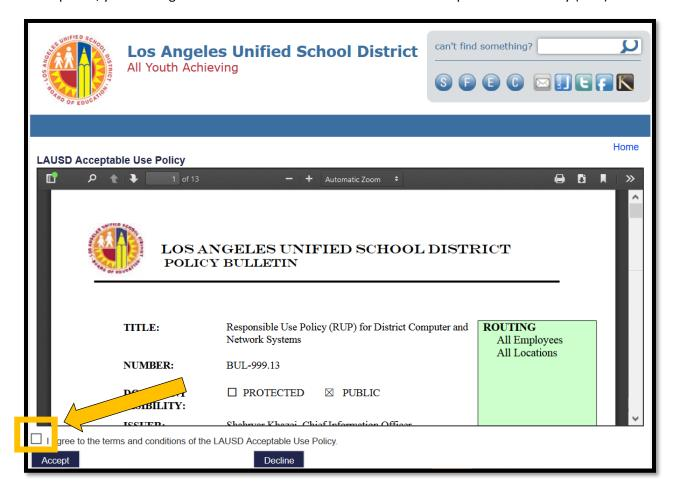
To Activate/Reset password for a student MyMail account, you will have 3 different options.

- Option 1: You need Student ID, Date of Birth and Student PIN
- Option 2: You will need student's MyMail email address, Date of Birth, Student PIN or LAUSD ID
- Option 3: Email and Date of Birth

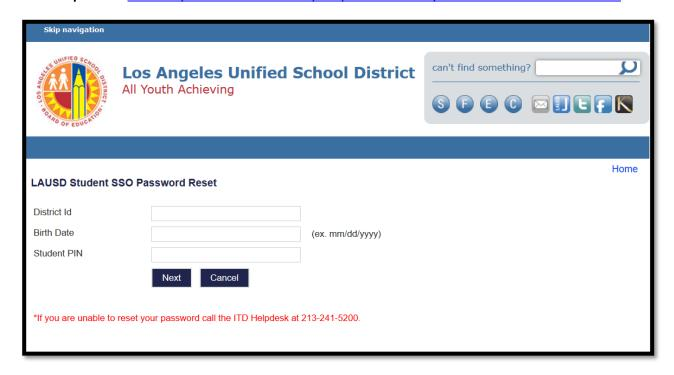




With all 3 options, you must agree to the terms and conditions of LAUSD's Responsible Use Policy (RUP) – BUL-999.13.



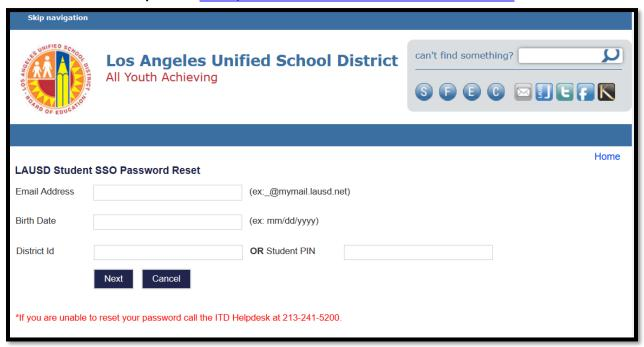
Option 1 - Activate your account or reset your password with your District ID and Student PIN



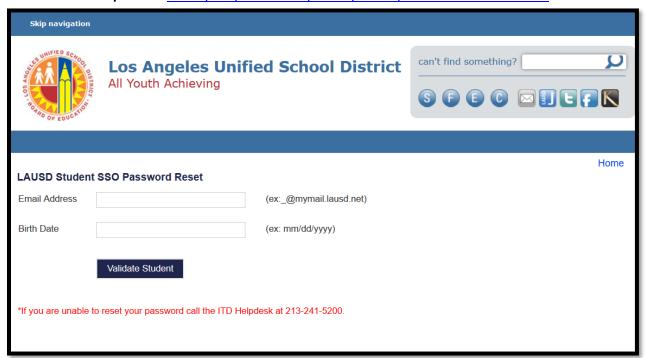
Note: Password will take between 2-15 minutes to sync up with Schoology login.



Option 2 - Reset password with either District ID or Student PIN



Option 3 - Reset your password if you only know your Email and Birth Date





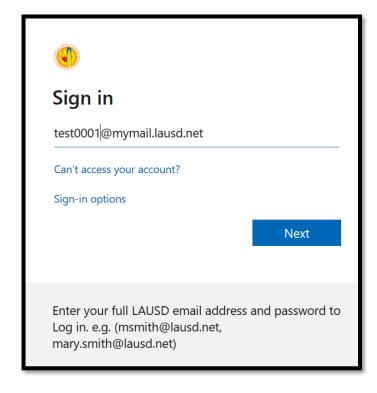
Once you have successfully Activated/Reset Password for the MyMail account, you can now log in to Schoology.

Click on https://LMS.LAUSD.net or enter into your browser's URL.

Select the "Students" option.



Enter the MyMail email and Password

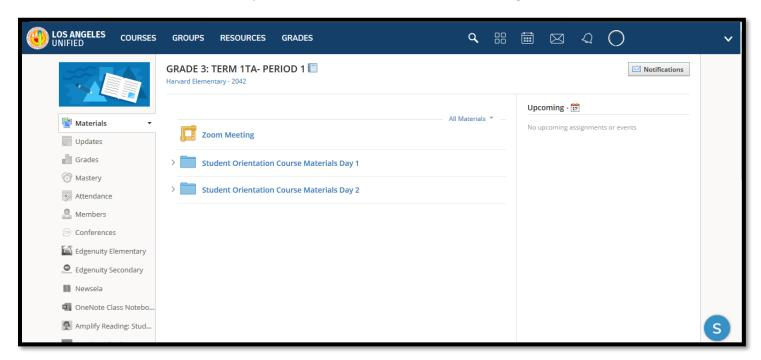




Note: Password will take between 2-15 minutes to sync up with Schoology login.



Click on Courses and select the course you want to view. You will see Zoom Meeting and course work under Materials.



If you clicked on the Zoom link, you will see the screen below. Click "Join" when it's time to Zoom

